ANNEX I SUMMARY OF PRODUCT CHARACTERISTICS

1. NAME OF THE MEDICINAL PRODUCT

ZYTIGA 250 mg tablets

2. QUALITATIVE AND QUANTITATIVE COMPOSITION

Each tablet contains 250 mg of abiraterone acetate.

Excipients with known effect

Each tablet contains 189 mg of lactose and 6.8 mg of sodium.

For the full list of excipients, see section 6.1.

3. PHARMACEUTICAL FORM

Tablet

White to off-white oval tablets (15.9 mm long x 9.5 mm wide), debossed with AA250 on one side.

4. CLINICAL PARTICULARS

4.1 Therapeutic indications

ZYTIGA is indicated with prednisone or prednisolone for:

- the treatment of metastatic castration resistant prostate cancer in adult men who are asymptomatic or mildly symptomatic after failure of androgen deprivation therapy in whom chemotherapy is not yet clinically indicated (see section 5.1)
- the treatment of metastatic castration resistant prostate cancer in adult men whose disease has progressed on or after a docetaxel-based chemotherapy regimen.

4.2 Posology and method of administration

This medicinal product should be prescribed by an appropriate healthcare professional.

Posology

The recommended dose is 1,000 mg (four 250 mg tablets) as a single daily dose that must not be taken with food (see "Method of administration" below). Taking the tablets with food increases systemic exposure to abiraterone (see sections 4.5 and 5.2).

ZYTIGA is to be taken with low dose prednisone or prednisolone. The recommended dose of prednisone or prednisolone is 10 mg daily.

Medical castration with luteinising hormone releasing hormone (LHRH) analogue should be continued during treatment in patients not surgically castrated.

Serum transaminases should be measured prior to starting treatment, every two weeks for the first three months of treatment and monthly thereafter. Blood pressure, serum potassium and fluid retention should be monitored monthly. However, patients with a significant risk for congestive heart failure should be monitored every 2 weeks for the first three months of treatment and monthly thereafter (see section 4.4).

In patients with pre-existing hypokalaemia or those that develop hypokalaemia whilst being treated with ZYTIGA, consider maintaining the patient's potassium level at ≥ 4.0 mM.

For patients who develop Grade ≥ 3 toxicities including hypertension, hypokalaemia, oedema and other non-mineralocorticoid toxicities, treatment should be withheld and appropriate medical management should be instituted. Treatment with ZYTIGA should not be reinitiated until symptoms of the toxicity have resolved to Grade 1 or baseline.

In the event of a missed daily dose of either ZYTIGA, prednisone or prednisolone, treatment should be resumed the following day with the usual daily dose.

Hepatotoxicity

For patients who develop hepatotoxicity during treatment (alanine aminotransferase [ALT] increases or aspartate aminotransferase [AST] increases above 5 times the upper limit of normal [ULN]), treatment should be withheld immediately (see section 4.4). Re-treatment following return of liver function tests to the patient's baseline may be given at a reduced dose of 500 mg (two tablets) once daily. For patients being re-treated, serum transaminases should be monitored at a minimum of every two weeks for three months and monthly thereafter. If hepatotoxicity recurs at the reduced dose of 500 mg daily, treatment should be discontinued.

If patients develop severe hepatotoxicity (ALT or AST 20 times the ULN) anytime while on therapy, treatment should be discontinued and patients should not be re-treated.

Hepatic impairment

No dose adjustment is necessary for patients with pre-existing mild hepatic impairment, Child-Pugh Class A.

Moderate hepatic impairment (Child-Pugh Class B) has been shown to increase the systemic exposure to abiraterone by approximately four-fold following single oral doses of abiraterone acetate 1,000 mg (see section 5.2). There are no data on the clinical safety and efficacy of multiple doses of abiraterone acetate when administered to patients with moderate or severe hepatic impairment (Child-Pugh Class B or C). No dose adjustment can be predicted. The use of ZYTIGA should be cautiously assessed in patients with moderate hepatic impairment, in whom the benefit clearly should outweigh the possible risk (see sections 4.2 and 5.2). ZYTIGA should not be used in patients with severe hepatic impairment (see sections 4.3, 4.4 and 5.2).

Renal impairment

No dose adjustment is necessary for patients with renal impairment (see section 5.2). However, there is no clinical experience in patients with prostate cancer and severe renal impairment. Caution is advised in these patients (see section 4.4).

Paediatric population

There is no relevant use of ZYTIGA in the paediatric population.

Method of administration

ZYTIGA is for oral use.

The tablets should be taken at least two hours after eating and no food should be eaten for at least one hour after taking the tablets. These should be swallowed whole with water.

4.3 Contraindications

- Hypersensitivity to the active substance or to any of the excipients listed in section 6.1.
- Women who are or may potentially be pregnant (see section 4.6).
- Severe hepatic impairment [Child-Pugh Class C (see sections 4.2, 4.4 and 5.2)].

4.4 Special warnings and precautions for use

<u>Hypertension, hypokalaemia, fluid retention and cardiac failure due to mineralocorticoid excess</u> ZYTIGA may cause hypertension, hypokalaemia and fluid retention (see section 4.8) as a consequence of increased mineralocorticoid levels resulting from CYP17 inhibition (see section 5.1).

Co-administration of a corticosteroid suppresses adrenocorticotropic hormone (ACTH) drive, resulting in a reduction in incidence and severity of these adverse reactions. Caution is required in treating patients whose underlying medical conditions might be compromised by increases in blood pressure, hypokalaemia (e.g., those on cardiac glycosides), or fluid retention (e.g., those with heart failure), severe or unstable angina pectoris, recent myocardial infarction or ventricular arrhythmia and those with severe renal impairment.

ZYTIGA should be used with caution in patients with a history of cardiovascular disease. The phase 3 studies conducted with ZYTIGA excluded patients with uncontrolled hypertension, clinically significant heart disease as evidenced by myocardial infarction, or arterial thrombotic events in the past 6 months, severe or unstable angina, or New York Heart Association Class (NYHA) III or IV heart failure (study 301) or Class II to IV heart failure (study 302) or cardiac ejection fraction measurement of < 50%. In study 302 patients with atrial fibrillation, or other cardiac arrhythmia requiring medical therapy were excluded. Safety in patients with left ventricular ejection fraction (LVEF) < 50% or NYHA Class III or IV heart failure (in study 301) or NYHA Class II to IV heart failure (in study 302) was not established (see sections 4.8 and 5.1).

Before treating patients with a significant risk for congestive heart failure (e.g.a history of cardiac failure, uncontrolled hypertension, or cardiac events such as ischaemic heart disease), consider obtaining an assessment of cardiac function (e.g. echocardiogram). Before treatment with ZYTIGA, cardiac failure should be treated and cardiac function optimised. Hypertension, hypokalaemia and fluid retention should be corrected and controlled. During treatment, blood pressure, serum potassium, fluid retention (weight gain, peripheral oedema), and other signs and symptoms of congestive heart failure should be monitored every 2 weeks for 3 months, then monthly thereafter and abnormalities corrected. QT prolongation has been observed in patients experiencing hypokalaemia in association with ZYTIGA treatment. Assess cardiac function as clinically indicated, institute appropriate management and consider discontinuation of this treatment if there is a clinically significant decrease in cardiac function (see section4.2).

Hepatotoxicity and hepatic impairment

Marked increases in liver enzymes leading to treatment discontinuation or dose modification occurred in controlled clinical studies (see section 4.8). Serum transaminase levels should be measured prior to starting treatment, every two weeks for the first three months of treatment, and monthly thereafter. If clinical symptoms or signs suggestive of hepatotoxicity develop, serum transaminases should be measured immediately. If at any time the ALT or AST rises above 5 times the ULN, treatment should be interrupted immediately and liver function closely monitored. Re-treatment may take place only after return of liver function tests to the patient's baseline and at a reduced dose level (see section 4.2).

If patients develop severe hepatotoxicity (ALT or AST 20 times the ULN) anytime while on therapy, treatment should be discontinued and patients should not be re-treated.

Patients with active or symptomatic viral hepatitis were excluded from clinical trials; thus, there are no data to support the use of ZYTIGA in this population.

There are no data on the clinical safety and efficacy of multiple doses of abiraterone acetate when administered to patients with moderate or severe hepatic impairment (Child-Pugh Class B or C). The use of ZYTIGA should be cautiously assessed in patients with moderate hepatic impairment, in whom the benefit clearly should outweigh the possible risk (see sections 4.2 and 5.2). ZYTIGA should not be used in patients with severe hepatic impairment (see sections 4.2, 4.3 and 5.2).

There have been rare post-marketing reports of acute liver failure and hepatitis fulminant, some with fatal outcome (see section 4.8).

Corticosteroid withdrawal and coverage of stress situations

Caution is advised and monitoring for adrenocortical insufficiency should occur if patients are withdrawn from prednisone or prednisolone. If ZYTIGA is continued after corticosteroids are withdrawn, patients should be monitored for symptoms of mineralocorticoid excess (see information above).

In patients on prednisone or prednisolone who are subjected to unusual stress, an increased dose of corticosteroids may be indicated before, during and after the stressful situation.

Bone density

Decreased bone density may occur in men with metastatic advanced prostate cancer (castration resistant prostate cancer). The use of ZYTIGA in combination with a glucocorticoid could increase this effect.

Prior use of ketoconazole

Lower rates of response might be expected in patients previously treated with ketoconazole for prostate cancer.

Hyperglycaemia

The use of glucocorticoids could increase hyperglycaemia, therefore blood sugar should be measured frequently in patients with diabetes.

Use with chemotherapy

The safety and efficacy of concomitant use of ZYTIGA with cytotoxic chemotherapy has not been established (see section 5.1).

Intolerance to excipients

This medicinal product contains lactose. Patients with rare hereditary problems of galactose intolerance, the Lapp lactase deficiency or glucose-galactose malabsorption should not take this medicine. This medicinal product also contains more than 1 mmol (or 27.2 mg) sodium per dose of four tablets. To be taken into consideration by patients on a controlled sodium diet.

Potential risks

Anaemia and sexual dysfunction may occur in men with metastatic castration resistant prostate cancer including those undergoing treatment with ZYTIGA.

Skeletal muscle effects

Cases of myopathy have been reported in patients treated with ZYTIGA. Some patients had rhabdomyolysis with renal failure. Most cases developed within the first month of treatment and recovered after ZYTIGA withdrawal. Caution is recommended in patients concomitantly treated with medicinal products known to be associated with myopathy/rhabdomyolysis.

<u>Interactions</u> with other medicinal products

Strong inducers of CYP3A4 during treatment are to be avoided unless there is no therapeutic alternative, due to risk of decreased exposure to abiraterone (see section 4.5).

4.5 Interaction with other medicinal products and other forms of interaction

Effect of food on abiraterone acetate

Administration with food significantly increases the absorption of abiraterone acetate. The efficacy and safety when given with food have not been established therefore this medicinal product must not be taken with food (see sections 4.2 and 5.2).

Interactions with other medicinal products

Potential for other medicinal products to affect abiraterone exposures

In a clinical pharmacokinetic interaction study of healthy subjects pretreated with a strong CYP3A4 inducer rifampicin, 600 mg daily for 6 days followed by a single dose of abiraterone acetate 1,000 mg, the mean plasma AUC_{∞} of abiraterone was decreased by 55%.

Strong inducers of CYP3A4 (e.g., phenytoin, carbamazepine, rifampicin, rifabutin, rifapentine, phenobarbital, St John's wort [*Hypericum perforatum*]) during treatment are to be avoided, unless there is no therapeutic alternative.

In a separate clinical pharmacokinetic interaction study of healthy subjects, co-administration of ketoconazole, a strong inhibitor of CYP3A4, had no clinically meaningful effect on the pharmacokinetics of abiraterone.

Potential to affect exposures to other medicinal products

Abiraterone is an inhibitor of the hepatic drug-metabolising enzymes CYP2D6 and CYP2C8. In a study to determine the effects of abiraterone acetate (plus prednisone) on a single dose of the CYP2D6 substrate dextromethorphan, the systemic exposure (AUC) of dextromethorphan was increased approximately 2.9 fold. The AUC_{24} for dextrorphan, the active metabolite of dextromethorphan, increased approximately 33%.

Caution is advised when administering with medicinal products activated by or metabolised by CYP2D6, particularly with medicinal products that have a narrow therapeutic index. Dose reduction of medicinal products with a narrow therapeutic index that are metabolised by CYP2D6 should be considered. Examples of medicinal products metabolised by CYP2D6 include metoprolol, propranolol, desipramine, venlafaxine, haloperidol, risperidone, propafenone, flecainide, codeine, oxycodone and tramadol (the latter three medicinal products requiring CYP2D6 to form their active analgesic metabolites).

In a CYP2C8 drug-drug interaction trial in healthy subjects, the AUC of pioglitazone was increased by 46% and the AUCs for M-III and M-IV, the active metabolites of pioglitazone, each decreased by 10% when pioglitazone was given together with a single dose of 1,000 mg abiraterone acetate. Although these results indicate that no clinically meaningful increases in exposure are expected when ZYTIGA is combined with medicinal products that are predominantly eliminated by CYP2C8, patients should be monitored for signs of toxicity related to a CYP2C8 substrate with a narrow therapeutic index if used concomitantly.

In vitro, the major metabolites abiraterone sulphate and N-oxide abiraterone sulphate were shown to inhibit the hepatic uptake transporter OATP1B1 and as a consequence it may increase the concentrations of medicinal products eliminated by OATP1B1. There are no clinical data available to confirm transporter based interaction.

Use with products known to prolong QT interval

Since androgen deprivation treatment may prolong the QT interval, caution is advised when administering ZYTIGA with medicinal products known to prolong the QT interval or medicinal products able to induce torsades de pointes such as class IA (e.g. quinidine, disopyramide) or class III (e.g. amiodarone, sotalol, dofetilide, ibutilide) antiarrhythmic medicinal products, methadone, moxifloxacin, antipsychotics, etc.

Use with Spironolactone

Spironolactone binds to the androgen receptor and may increase prostate specific antigen (PSA) levels. Use with ZYTIGA is not recommended (see section 5.1).

4.6 Fertility, pregnancy and lactation

Women of childbearing potential

There are no human data on the use of ZYTIGA in pregnancy and this medicinal product is not for use in women of childbearing potential.

Contraception in males and females

It is not known whether abiraterone or its metabolites are present in semen. A condom is required if the patient is engaged in sexual activity with a pregnant woman. If the patient is engaged in sex with a woman of childbearing potential, a condom is required along with another effective contraceptive method. Studies in animals have shown reproductive toxicity (see section 5.3).

Pregnancy

ZYTIGA is not for use in women and is contraindicated in women who are or may potentially be pregnant (see section 4.3 and 5.3).

Breast-feeding

ZYTIGA is not for use in women.

Fertility

Abiraterone affected fertility in male and female rats, but these effects were fully reversible (see section 5.3).

4.7 Effects on ability to drive and use machines

ZYTIGA has no or negligible influence on the ability to drive and use machines.

4.8 Undesirable effects

Summary of the safety profile

The most common adverse reactions seen are peripheral oedema, hypokalaemia, hypertension and urinary tract infection.

Other important adverse reactions include, cardiac disorders, hepatotoxicity, fractures, and allergic alveolitis.

ZYTIGA may cause hypertension, hypokalaemia and fluid retention as a pharmacodynamic consequence of its mechanism of action. In clinical studies, anticipated mineralocorticoid adverse reactions were seen more commonly in patients treated with abiraterone acetate than in patients treated with placebo: hypokalaemia 21% vs.11%, hypertension 16% vs. 11% and fluid retention (peripheral oedema) 26% vs. 20%, respectively. In patients treated with abiraterone acetate, CTCAE (version 3.0) Grades 3 and 4 hypokalaemia and CTCAE (version 3.0) Grades 3 and 4 hypertension were observed in 4% and 2% of patients, respectively. Mineralocorticoid reactions generally were able to be successfully managed medically. Concomitant use of a corticosteroid reduces the incidence and severity of these adverse reactions (see section 4.4).

<u>Tabulated list of adverse reactions</u>

In studies of patients with metastatic advanced prostate cancer who were using an LHRH analogue, or were previously treated with orchiectomy, ZYTIGA was administered at a dose of 1,000 mg daily in combination with low dose prednisone or prednisolone (10 mg daily).

Adverse reactions observed during clinical studies and post-marketing experience are listed below by frequency category. Frequency categories are defined as follows: very common ($\geq 1/10$); common ($\geq 1/100$) to < 1/10); uncommon ($\geq 1/1,000$) to < 1/10); rare ($\geq 1/10,000$) to < 1/1,000); very rare (< 1/10,000) and not known (frequency cannot be estimated from the available data).

Within each frequency grouping, undesirable effects are presented in order of decreasing seriousness.

Table 1: Adverse reactions identified in clinical studies and post-marketing

	dverse reaction and frequency
Infections and infestations ve	ery common: urinary tract infection
	ommon: sepsis
Endocrine disorders un	ncommon: adrenal insufficiency
Metabolism and nutrition disorders ve	ery common: hypokalaemia
CC	ommon: hypertriglyceridaemia
Cardiac disorders co	ommon: cardiac failure*, angina pectoris,
ar	rrhythmia, atrial fibrillation, tachycardia
no	ot known: myocardial infarction,
Q	T prolongation (see sections 4.4 and 4.5)
Vascular disorders ve	ery common: hypertension
Respiratory, thoracic and mediastinal ra	are: allergic alveolitis ^a
disorders	
Gastrointestinal disorders ve	ery common: diarrhoea
co	ommon: dyspepsia
Hepatobiliary disorders co	ommon: alanine aminotransferase increased,
as	spartate aminotransferase increased
ra	are: hepatitis fulminant, acute hepatic failure
Skin and subcutaneous tissue disorders co	ommon: rash
Musculoskeletal and connective tissue un	ncommon: myopathy, rhabdomyolysis
disorders	
Renal and urinary disorders co	ommon: haematuria
General disorders and administration site ve	ery common: oedema peripheral
conditions	• •
Injury, poisoning and procedural co	ommon: fractures**
complications	

- * Cardiac failure also includes congestive heart failure, left ventricular dysfunction and ejection fraction decreased
- ** Fractures includes all fractures with the exception of pathological fracture

The following CTCAE (version 3.0) Grade 3 adverse reactions occurred in patients treated with abiraterone acetate: hypokalaemia 3%; urinary tract infection, alanine aminotransferase increased, hypertension, aspartate aminotransferase increased, fractures 2%; peripheral oedema, cardiac failure, and atrial fibrillation 1% each. CTCAE (version 3.0) Grade 3 hypertriglyceridaemia and angina pectoris occurred in < 1% of patients. CTCAE (version 3.0) Grade 4 peripheral oedema, hypokalaemia, urinary tract infection, cardiac failure and fractures occurred in < 1% of patients.

Description of selected adverse reactions

Cardiovascular reactions

Both phase 3 studies excluded patients with uncontrolled hypertension, clinically significant heart disease as evidenced by myocardial infarction, or arterial thrombotic events in the past 6 months, severe or unstable angina, or NYHA Class III or IV heart failure (study 301) or Class II to IV heart failure (study 302) or cardiac ejection fraction measurement of < 50%. All patients enrolled (both active and placebo-treated patients) were concomitantly treated with androgen deprivation therapy, predominantly with the use of LHRH analogues, which has been associated with diabetes, myocardial infarction, cerebrovascular accident and sudden cardiac death. The incidence of cardiovascular adverse reactions in the phase 3 studies in patients taking abiraterone acetate versus patients taking placebo were as follows: hypertension 14.5% vs. 10.5%, atrial fibrillation 3.4% vs. 3.4%, tachycardia 2.8% vs. 1.7%, angina pectoris 1.9% vs. 0.9%, cardiac failure 1.9% vs. 0.6%, and arrhythmia 1.1% vs. 0.4%.

Hepatotoxicity

Hepatotoxicity with elevated ALT, AST and total bilirubin has been reported in patients treated with abiraterone acetate. Across all clinical studies, liver function test elevations (ALT or AST increases of

a Spontaneous reports from post-marketing experience

> 5 x ULN or bilirubin increases > 1.5 x ULN) were reported in approximately 4% of patients who received abiraterone acetate, typically during the first 3 months after starting treatment. In the 301 clinical study, patients whose baseline ALT or AST were elevated were more likely to experience liver function test elevations than those beginning with normal values. When elevations of either ALT or AST > 5 x ULN, or elevations in bilirubin > 3 x ULN were observed, abiraterone acetate was withheld or discontinued. In two instances marked increases in liver function tests occurred (see section 4.4). These two patients with normal baseline hepatic function, experienced ALT or AST elevations 15 to 40 x ULN and bilirubin elevations 2 to 6 x ULN. Upon discontinuation of treatment, both patients had normalisation of their liver function tests and one patient was re-treated without recurrence of the elevations. In study 302, Grade 3 or 4 ALT or AST elevations were observed in 35 (6.5%) patients treated with abiraterone acetate. Aminotransferase elevations resolved in all but 3 patients (2 with new multiple liver metastases and 1 with AST elevation approximately 3 weeks after the last dose of abiraterone acetate). Treatment discontinuations due to ALT and AST increases were reported in 1.7% and 1.3% of patients treated with abiraterone acetate and 0.2% and 0% of patients treated with placebo, respectively; no deaths were reported due to hepatotoxicity event.

In clinical trials, the risk for hepatotoxicity was mitigated by exclusion of patients with baseline hepatitis or significant abnormalities of liver function tests. In the 301 trial, patients with baseline ALT and AST \geq 2.5 x ULN in the absence of liver metastases and > 5 x ULN in the presence of liver metastases were excluded. In the 302 trial, patients with liver metastases were not eligible and patients with baseline ALT and AST \geq 2.5 x ULN were excluded. Abnormal liver function tests developing in patients participating in clinical trials were vigorously managed by requiring treatment interruption and permitting re-treatment only after return of liver function tests to the patient's baseline (see section 4.2). Patients with elevations of ALT or AST > 20 x ULN were not re-treated. The safety of re-treatment in such patients is unknown. The mechanism for hepatotoxicity is not understood.

Reporting of suspected adverse reactions

Reporting suspected adverse reactions after authorisation of the medicinal product is important. It allows continued monitoring of the benefit/risk balance of the medicinal product. Healthcare professionals are asked to report any suspected adverse reactions via the national reporting system listed in Appendix V.

4.9 Overdose

Human experience of overdose with ZYTIGA is limited.

There is no specific antidote. In the event of an overdose, administration should be withheld and general supportive measures undertaken, including monitoring for arrhythmias, hypokalaemia and for signs and symptoms of fluid retention. Liver function also should be assessed.

5. PHARMACOLOGICAL PROPERTIES

5.1 Pharmacodynamic properties

Pharmacotherapeutic group: endocrine therapy, other hormone antagonists and related agents, ATC code: L02BX03

Mechanism of action

Abiraterone acetate (ZYTIGA) is converted *in vivo* to abiraterone, an androgen biosynthesis inhibitor. Specifically, abiraterone selectively inhibits the enzyme 17α -hydroxylase/C17,20-lyase (CYP17). This enzyme is expressed in and is required for androgen biosynthesis in testicular, adrenal and prostatic tumour tissues. CYP17 catalyses the conversion of pregnenolone and progesterone into testosterone precursors, DHEA and androstenedione, respectively, by 17α -hydroxylation and cleavage

of the C17,20 bond. CYP17 inhibition also results in increased mineralocorticoid production by the adrenals (see section 4.4).

Androgen-sensitive prostatic carcinoma responds to treatment that decreases androgen levels. Androgen deprivation therapies, such as treatment with LHRH analogues or orchiectomy, decrease androgen production in the testes but do not affect androgen production by the adrenals or in the tumour. Treatment with ZYTIGA decreases serum testosterone to undetectable levels (using commercial assays) when given with LHRH analogues (or orchiectomy).

Pharmacodynamic effects

ZYTIGA decreases serum testosterone and other androgens to levels lower than those achieved by the use of LHRH analogues alone or by orchiectomy. This results from the selective inhibition of the CYP17 enzyme required for androgen biosynthesis. PSA serves as a biomarker in patients with prostate cancer. In a phase 3 clinical study of patients who failed prior chemotherapy with taxanes, 38% of patients treated with abiraterone acetate, versus 10% of patients treated with placebo, had at least a 50% decline from baseline in PSA levels.

Clinical efficacy and safety

Efficacy was established in two randomised placebo-controlled multicentre phase 3 clinical studies (studies 301 and 302) of patients with metastatic castration resistant prostate cancer. Study 302 enrolled docetaxel naïve patients; whereas, study 301 enrolled patients who had received prior docetaxel. Patients were using an LHRH analogue or were previously treated with orchiectomy. In the active treatment arm, ZYTIGA was administered at a dose of 1,000 mg daily in combination with low dose prednisone or prednisolone 5 mg twice daily. Control patients received placebo and low dose prednisone or prednisolone 5 mg twice daily.

Changes in PSA serum concentration independently do not always predict clinical benefit. Therefore, in both studies it was recommended that patients be maintained on their study treatments until discontinuation criteria were met as specified below for each study.

In both studies spironolactone use was not allowed as spironolactone binds to the androgen receptor and may increase PSA levels.

Study 302 (chemotherapy naïve patients)

This study enrolled chemotherapy naïve patients who were asymptomatic or mildly symptomatic and for whom chemotherapy was not yet clinically indicated. A score of 0-1 on Brief Pain Inventory-Short Form (BPI-SF) worst pain in last 24 hours was considered asymptomatic, and a score of 2-3 was considered mildly symptomatic.

In study 302, (n = 1,088) the median age of enrolled patients was 71 years for patients treated with ZYTIGA plus prednisone or prednisolone and 70 years for patients treated with placebo plus prednisone or prednisolone. The number of patients treated with ZYTIGA by racial group was Caucasian 520 (95.4%), Black 15 (2.8%), Asian 4 (0.7%) and other 6 (1.1%). The Eastern Cooperative Oncology Group (ECOG) performance status was 0 for 76% of patients, and 1 for 24% of patients in both arms. Fifty percent of patients had only bone metastases, an additional 31% of patients had bone and soft tissue or lymph node metastases and 19% of patients had only soft tissue or lymph node metastases. Patients with visceral metastases were excluded. Co-primary efficacy endpoints were overall survival and radiographic progression-free survival (rPFS). In addition to the co-primary endpoint measures, benefit was also assessed using time to opiate use for cancer pain, time to initiation of cytotoxic chemotherapy, time to deterioration in ECOG performance score by ≥ 1 point and time to PSA progression based on Prostate Cancer Working Group-2 (PCWG2) criteria. Study treatments were discontinued at the time of unequivocal clinical progression. Treatments could also be discontinued at the time of confirmed radiographic progression at the discretion of the investigator.

Radiographic progression free survival (rPFS) was assessed with the use of sequential imaging studies as defined by PCWG2 criteria (for bone lesions) and modified Response Evaluation Criteria In Solid Tumors (RECIST) criteria (for soft tissue lesions). Analysis of rPFS utilised centrally-reviewed radiographic assessment of progression.

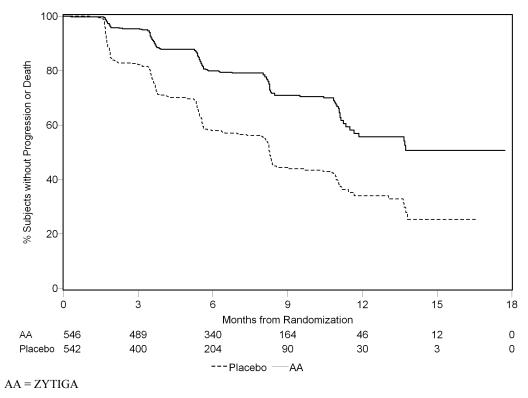
At the planned rPFS analysis there were 401 events, 150 (28%) of patients treated with ZYTIGA and 251 (46%) of patients treated with placebo had radiographic evidence of progression or had died. A significant difference in rPFS between treatment groups was observed (see Table 2 and Figure 1).

Table 2: Study 302: Radiographic progression-free survival of patients treated with either ZYTIGA or placebo in combination with prednisone or prednisolone plus LHRH analogues or prior orchiectomy

	ZYTIGA	Placebo
	(N = 546)	(N=542)
Radiographic		
Progression-free Survival		
(rPFS)		
Progression or death	150 (28%)	251 (46%)
Median rPFS in months	Not reached	8.3
(95% CI)	(11.66; NE)	(8.12; 8.54)
p-value*	< 0.	0001
Hazard ratio** (95% CI)	0.425 (0.3	347; 0.522)

NE = Not estimated

Figure 1: Kaplan Meier curves of radiographic progression-free survival in patients treated with either ZYTIGA or placebo in combination with prednisone or prednisolone plus LHRH analogues or prior orchiectomy



However, subject data continued to be collected through the date of the second interim analysis of Overall survival (OS). The investigator radiographic review of rPFS performed as a follow up sensitivity analysis is presented in Table 3 and Figure 2.

^{*} p-value is derived from a log-rank test stratified by baseline ECOG score (0 or 1)

^{**} Hazard ratio < 1 favours ZYTIGA

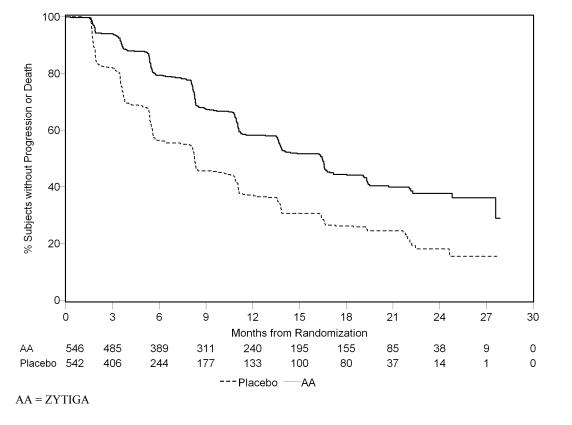
Six hundred and seven (607) subjects had radiographic progression or died: 271 (50%) in the abiraterone acetate group and 336 (62%) in the placebo group. Treatment with abiraterone acetate decreased the risk of radiographic progression or death by 47% compared with placebo (HR = 0.530; 95% CI: [0.451; 0.623], p < 0.0001). The median rPFS was 16.5 months in the abiraterone acetate group and 8.3 months in the placebo group.

Table 3: Study 302: Radiographic progression-free survival of patients treated with either ZYTIGA or placebo in combination with prednisone or prednisolone plus LHRH analogues or prior orchiectomy (At second interim analysis of OS-Investigator Review)

ixcvicw)		
	ZYTIGA	Placebo
	(N = 546)	(N=542)
Radiographic		
Progression-free Survival		
(rPFS)		
Progression or death	271 (50%)	336 (62%)
Median rPFS in months	16.5	8.3
(95% CI)	(13.80; 16.79)	(8.05; 9.43)
p-value*	< 0.0	0001
Hazard ratio**	0.530 (0.4	51: 0.622)
(95% CI)	0.330 (0.4	31, 0.023)

^{*} p-value is derived from a log-rank test stratified by baseline ECOG score (0 or 1)

Figure 2: Kaplan Meier curves of radiographic progression-free survival in patients treated with either ZYTIGA or placebo in combination with prednisone or prednisolone plus LHRH analogues or prior orchiectomy (At second interim analysis of OS-Investigator Review)



A planned interim analysis (IA) for OS was conducted after 333 deaths were observed. The study was unblinded based on the magnitude of clinical benefit observed and patients in the placebo group were offered treatment with ZYTIGA. Overall survival was longer for ZYTIGA than placebo with a 25%

^{**} Hazard ratio < 1 favours ZYTIGA

reduction in risk of death (HR = 0.752; 95% CI: [0.606; 0.934], p = 0.0097), but OS was not mature and interim results did not meet the pre-specified stopping boundary for statistical significance (see Table 4). Survival continued to be followed after this IA.

The planned final analysis for OS was conducted after 741 deaths were observed (median follow up of 49 months). Sixty-five percent (354 of 546) of patients treated with ZYTIGA, compared with 71% (387 of 542) of patients treated with placebo, had died. A statistically significant OS benefit in favour of the ZYTIGA-treated group was demonstrated with a 19.4% reduction in risk of death (HR = 0.806; 95% CI: [0.697; 0.931], p = 0.0033) and an improvement in median OS of 4.4 months (ZYTIGA 34.7 months, placebo 30.3 months) (see Table 4 and Figure 3). This improvement was demonstrated even though 44% of patients in the placebo arm received ZYTIGA as subsequent therapy.

Table 4: Study 302: Overall survival of patients treated with either ZYTIGA or placebo in combination with prednisone or prednisolone plus LHRH analogues or prior orchiectomy

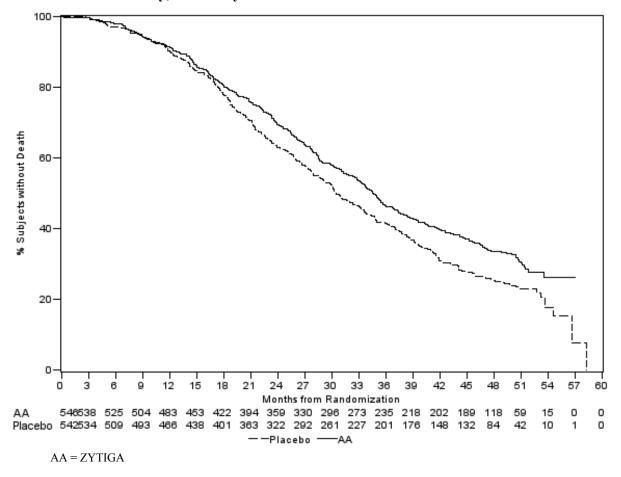
	ZYTIGA	Placebo
	(N = 546)	(N=542)
Interim survival analysis		
Deaths (%)	147 (27%)	186 (34%)
Median survival (months)	Not reached	27.2
(95% CI)	(NE; NE)	(25.95; NE)
p-value*	0.0097	
Hazard ratio** (95% CI)	0.752 (0.606; 0.934)	
Final survival analysis		
Deaths	354 (65%)	387 (71%)
Median overall survival in months (95% CI)	34.7 (32.7; 36.8)	30.3 (28.7; 33.3)
p-value*	0.0033	
Hazard ratio** (95% CI)	0.806 (0.697; 0.931)	

NE = Not Estimated

^{*} p-value is derived from a log-rank test stratified by baseline ECOG score (0 or 1)

^{**} Hazard ratio < 1 favours ZYTIGA

Figure 3: Kaplan Meier survival curves of patients treated with either ZYTIGA or placebo in combination with prednisone or prednisolone plus LHRH analogues or prior orchiectomy, final analysis



In addition to the observed improvements in overall survival and rPFS, benefit was demonstrated for ZYTIGA vs. placebo treatment in all secondary endpoint measures as follows:

Time to PSA progression based on PCWG2 criteria: The median time to PSA progression was 11.1 months for patients receiving ZYTIGA and 5.6 months for patients receiving placebo (HR = 0.488; 95% CI: [0.420; 0.568], p < 0.0001). The time to PSA progression was approximately doubled with ZYTIGA treatment (HR = 0.488). The proportion of subjects with a confirmed PSA response was greater in the ZYTIGA group than in the placebo group (62% vs. 24%; p < 0.0001). In subjects with measurable soft tissue disease, significantly increased numbers of complete and partial tumor responses were seen with ZYTIGA treatment.

Time to opiate use for cancer pain: The median time to opiate use for prostate cancer pain at the time of final analysis was 33.4 months for patients receiving ZYTIGA and was 23.4 months for patients receiving placebo (HR = 0.721; 95% CI: [0.614; 0.846], p < 0.0001).

Time to initiation of cytotoxic chemotherapy: The median time to initiation of cytotoxic chemotherapy was 25.2 months for patients receiving ZYTIGA and 16.8 months for patients receiving placebo (HR = 0.580; 95% CI: [0.487; 0.691], p < 0.0001).

Time to deterioration in ECOG performance score by ≥ 1 point: The median time to deterioration in ECOG performance score by ≥ 1 point was 12.3 months for patients receiving ZYTIGA and 10.9 months for patients receiving placebo (HR = 0.821; 95% CI: [0.714; 0.943], p = 0.0053).

The following study endpoints demonstrated a statistically significant advantage in favour of ZYTIGA treatment:

Objective response: Objective response was defined as the proportion of subjects with measurable disease achieving a complete or partial response according to RECIST criteria (baseline lymph node size was required to be ≥ 2 cm to be considered a target lesion). The proportion of subjects with measurable disease at baseline who had an objective response was 36% in the ZYTIGA group and 16% in the placebo group (p < 0.0001).

Pain: Treatment with ZYTIGA significantly reduced the risk of average pain intensity progression by 18% compared with placebo (p = 0.0490). The median time to progression was 26.7 months in the ZYTIGA group and 18.4 months in the placebo group.

Time to degradation in the FACT-P (Total Score): Treatment with ZYTIGA decreased the risk of FACT-P (Total Score) degradation by 22% compared with placebo (p = 0.0028). The median time to degradation in FACT-P (Total Score) was 12.7 months in the ZYTIGA group and 8.3 months in the placebo group.

Study 301 (patients who had received prior chemotherapy)

Study 301 enrolled patients who had received prior docetaxel. Patients were not required to show disease progression on docetaxel, as toxicity from this chemotherapy may have led to discontinuation. Patients were maintained on study treatments until there was PSA progression (confirmed 25% increase over the patient's baseline/nadir) together with protocol-defined radiographic progression and symptomatic or clinical progression. Patients with prior ketoconazole treatment for prostate cancer were excluded from this study. The primary efficacy endpoint was overall survival.

The median age of enrolled patients was 69 years (range 39-95). The number of patients treated with ZYTIGA by racial group was Caucasian 737 (93.2%), Black 28 (3.5%), Asian 11 (1.4%) and other 14 (1.8%). Eleven percent of patients enrolled had an ECOG performance score of 2; 70% had radiographic evidence of disease progression with or without PSA progression; 70% had received one prior cytotoxic chemotherapy and 30% received two. Liver metastasis was present in 11% of patients treated with ZYTIGA.

In a planned analysis conducted after 552 deaths were observed, 42% (333 of 797) of patients treated with ZYTIGA compared with 55% (219 of 398) of patients treated with placebo, had died. A statistically significant improvement in median overall survival was seen in patients treated with ZYTIGA (see Table 5).

Table 5: Overall survival of patients treated with either ZYTIGA or placebo in combination with prednisone or prednisolone plus LHRH analogues or prior orchiectomy

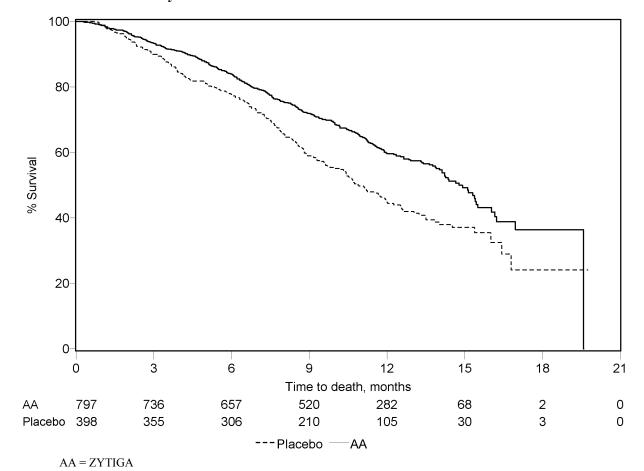
	ZYTIGA	Placebo
	(N=797)	(N=398)
Primary Survival Analysis		
Deaths (%)	333 (42%)	219 (55%)
Median survival (months) (95% CI)	14.8 (14.1; 15.4)	10.9 (10.2; 12.0)
p-value ^a		0001
Hazard ratio (95% CI) ^b	0.646 (0.543; 0.768)	
Updated Survival Analysis		
Deaths (%)	501 (63%)	274 (69%)
Median survival (months) (95% CI)	15.8 (14.8; 17.0)	11.2 (10.4; 13.1)
Hazard ratio (95% CI) ^b	0.740 (0.638; 0.859)	

p-value is derived from a log-rank test stratified by ECOG performance status score (0-1 vs. 2), pain score (absent vs. present), number of prior chemotherapy regimens (1 vs. 2), and type of disease progression (PSA only vs. radiographic).

b Hazard ratio is derived from a stratified proportional hazards model. Hazard ratio < 1 favours ZYTIGA

At all evaluation time points after the initial few months of treatment, a higher proportion of patients treated with ZYTIGA remained alive, compared with the proportion of patients treated with placebo (see Figure 4).

Figure 4: Kaplan Meier survival curves of patients treated with either ZYTIGA or placebo in combination with prednisone or prednisolone plus LHRH analogues or prior orchiectomy



16

Subgroup survival analyses showed a consistent survival benefit for treatment with ZYTIGA (see Figure 5).

Median (months) Subgroup HR Variable 95% C.I. Ν AΑ Placebo (0.56, 0.79) All subjects ALL 14.8 0.66 1195 10.9 Baseline ECOG (0.53, 0.78)0-1 15.3 11.7 0.64 1068 2 7.3 7 0.81 (0.53, 1.24)127 Baseline BPI <4 16.2 13 (0.50, 0.82)0.64 659 (0.53, 0.85)>=4 12.6 8.9 0.68 536 (0.51, 0.78) No. prior chemo regimens 1 15.4 11.5 0.63 833 (0.55, 0.99)2 14 10.3 0.74 362 Type of progression (0.42, 0.82)PSA only NE 12.3 363 Radiographic 14.2 10.4 0.69 (0.56, 0.84)832 (0.52, 0.94)Visceral disease at entry YES 12.6 8.4 0.70 353 (0.50, 0.76)0.62 NO 15.4 11.2 842 0.75 1.5 Favors Favors

Figure 5: Overall survival by subgroup: hazard ratio and 95% confidence interval

AA = ZYTIGA; BPI = Brief Pain Inventory; C.I. = confidence interval; ECOG = Eastern Cooperative Oncology Group performance score; HR = hazard ratio; NE = not evaluable

AA

In addition to the observed improvement in overall survival, all secondary study endpoints favoured ZYTIGA and were statistically significant after adjusting for multiple testing as follows:

Patients receiving ZYTIGA demonstrated a significantly higher total PSA response rate (defined as a $\geq 50\%$ reduction from baseline), compared with patients receiving placebo, 38% vs. 10%, p < 0.0001.

The median time to PSA progression was 10.2 months for patients treated with ZYTIGA and 6.6 months for patients treated with placebo (HR = 0.580; 95% CI: [0.462; 0.728], p < 0.0001).

The median radiographic progression-free survival was 5.6 months for patients treated with ZYTIGA and 3.6 months for patients who received placebo (HR = 0.673; 95% CI: [0.585; 0.776], p < 0.0001).

Pain

The proportion of patients with pain palliation was statistically significantly higher in the ZYTIGA group than in the placebo group (44% vs. 27%, p = 0.0002). A responder for pain palliation was defined as a patient who experienced at least a 30% reduction from baseline in the BPI-SF worst pain intensity score over the last 24 hours without any increase in analgesic usage score observed at two consecutive evaluations four weeks apart. Only patients with a baseline pain score of ≥ 4 and at least one post-baseline pain score were analysed (N = 512) for pain palliation.

A lower proportion of patients treated with ZYTIGA had pain progression compared to patients taking placebo at 6 (22% vs. 28%), 12 (30% vs. 38%) and 18 months (35% vs. 46%). Pain progression was defined as an increase from baseline of \geq 30% in the BPI-SF worst pain intensity score over the previous 24 hours without a decrease in analgesic usage score observed at two consecutive visits, or an increase of \geq 30% in analgesic usage score observed at two consecutive visits. The time to pain progression at the 25th percentile was 7.4 months in the ZYTIGA group, versus 4.7 months in the placebo group.

Skeletal-related events

A lower proportion of patients in the ZYTIGA group had skeletal-related events compared with the placebo group at 6 months (18% vs. 28%), 12 months (30% vs. 40%), and 18 months (35% vs. 40%). The time to first skeletal-related event at the 25th percentile in the ZYTIGA group was twice that of the control group at 9.9 months versus 4.9 months. A skeletal-related event was defined as a pathological fracture, spinal cord compression, palliative radiation to bone, or surgery to bone.

Paediatric population

The European Medicines Agency has waived the obligation to submit the results of studies with ZYTIGA in all subsets of the paediatric population in advanced prostate cancer. See section 4.2 for information on paediatric use.

5.2 Pharmacokinetic properties

Following administration of abiraterone acetate, the pharmacokinetics of abiraterone and abiraterone acetate have been studied in healthy subjects, patients with metastatic advanced prostate cancer and subjects without cancer with hepatic or renal impairment. Abiraterone acetate is rapidly converted *in vivo* to abiraterone, an androgen biosynthesis inhibitor (see section 5.1).

Absorption

Following oral administration of abiraterone acetate in the fasting state, the time to reach maximum plasma abiraterone concentration is approximately 2 hours.

Administration of abiraterone acetate with food, compared with administration in a fasted state, results in up to a 10-fold (AUC) and up to a 17-fold (C_{max}) increase in mean systemic exposure of abiraterone, depending on the fat content of the meal. Given the normal variation in the content and composition of meals, taking ZYTIGA with meals has the potential to result in highly variable exposures. Therefore, ZYTIGA must not be taken with food. It should be taken at least two hours after eating and no food should be eaten for at least one hour after taking ZYTIGA. The tablets should be swallowed whole with water (see section 4.2).

Distribution

The plasma protein binding of ¹⁴C-abiraterone in human plasma is 99.8%. The apparent volume of distribution is approximately 5,630 l, suggesting that abiraterone extensively distributes to peripheral tissues.

Biotransformation

Following oral administration of ¹⁴C-abiraterone acetate as capsules, abiraterone acetate is hydrolysed to abiraterone, which then undergoes metabolism including sulphation, hydroxylation and oxidation primarily in the liver. The majority of circulating radioactivity (approximately 92%) is found in the form of metabolites of abiraterone. Of 15 detectable metabolites, 2 main metabolites, abiraterone sulphate and N-oxide abiraterone sulphate, each represents approximately 43% of total radioactivity.

Elimination

The mean half-life of abiraterone in plasma is approximately 15 hours based on data from healthy subjects. Following oral administration of ¹⁴C-abiraterone acetate 1,000 mg, approximately 88% of the radioactive dose is recovered in faeces and approximately 5% in urine. The major compounds present in faeces are unchanged abiraterone acetate and abiraterone (approximately 55% and 22% of the administered dose, respectively).

Hepatic impairment

The pharmacokinetics of abiraterone acetate was examined in subjects with pre-existing mild or moderate hepatic impairment (Child-Pugh Class A and B, respectively) and in healthy control subjects. Systemic exposure to abiraterone after a single oral 1,000 mg dose increased by approximately 11% and 260% in subjects with mild and moderate pre-existing hepatic impairment,

respectively. The mean half-life of abiraterone is prolonged to approximately 18 hours in subjects with mild hepatic impairment and to approximately 19 hours in subjects with moderate hepatic impairment.

In another trial, the pharmacokinetics of abiraterone were examined in subjects with pre-existing severe (n = 8) hepatic impairment (Child-Pugh Class C) and in 8 healthy control subjects with normal hepatic function. The AUC to abiraterone increased by approximately 600% and the fraction of free drug increased by 80% in subjects with severe hepatic impairment compared to subjects with normal hepatic function.

No dose adjustment is necessary for patients with pre-existing mild hepatic impairment. The use of abiraterone acetate should be cautiously assessed in patients with moderate hepatic impairment in whom the benefit clearly should outweigh the possible risk (see sections 4.2 and 4.4). abiraterone acetate should not be used in patients with severe hepatic impairment (see sections 4.2, 4.3 and 4.4).

For patients who develop hepatotoxicity during treatment, suspension of treatment and dose adjustment may be required (see sections 4.2 and 4.4).

Renal impairment

The pharmacokinetics of abiraterone acetate was compared in patients with end-stage renal disease on a stable haemodialysis schedule versus matched control subjects with normal renal function. Systemic exposure to abiraterone after a single oral 1,000 mg dose did not increase in subjects with end-stage renal disease on dialysis. Administration in patients with renal impairment, including severe renal impairment, does not require dose reduction (see section 4.2). However, there is no clinical experience in patients with prostate cancer and severe renal impairment. Caution is advised in these patients.

5.3 Preclinical safety data

In all animal toxicity studies, circulating testosterone levels were significantly reduced. As a result, reduction in organ weights and morphological and/or histopathological changes in the reproductive organs, and the adrenal, pituitary and mammary glands were observed. All changes showed complete or partial reversibility. The changes in the reproductive organs and androgen-sensitive organs are consistent with the pharmacology of abiraterone. All treatment-related hormonal changes reversed or were shown to be resolving after a 4-week recovery period.

In fertility studies in both male and female rats, abiraterone acetate reduced fertility, which was completely reversible in 4 to 16 weeks after abiraterone acetate was stopped.

In a developmental toxicity study in the rat, abiraterone acetate affected pregnancy including reduced foetal weight and survival. Effects on the external genitalia were observed though abiraterone acetate was not teratogenic.

In these fertility and developmental toxicity studies performed in the rat, all effects were related to the pharmacological activity of abiraterone.

Aside from reproductive organ changes seen in all animal toxicology studies, non-clinical data reveal no special hazard for humans based on conventional studies of safety pharmacology, repeated dose toxicity, genotoxicity and carcinogenic potential. Abiraterone acetate was not carcinogenic in a 6-month study in the transgenic (Tg.rasH2) mouse. In a 24-month carcinogenicity study in the rat, abiraterone acetate increased the incidence of interstitial cell neoplasms in the testes. This finding is considered related to the pharmacological action of abiraterone and rat specific. Abiraterone acetate was not carcinogenic in female rats.

The active substance, abiraterone, shows an environmental risk for the aquatic environment, especially to fish.

6. PHARMACEUTICAL PARTICULARS

6.1 List of excipients

Microcrystalline cellulose Croscarmellose sodium Lactose monohydrate Magnesium stearate Povidone (K29/K32) Colloidal anhydrous silica Sodium laurilsulfate

6.2 Incompatibilities

Not applicable.

6.3 Shelf life

2 years.

6.4 Special precautions for storage

This medicinal product does not require special storage conditions.

6.5 Nature and contents of container

Round white HDPE bottles fitted with a polypropylene child-resistant closure containing 120 tablets. Each pack contains one bottle.

6.6 Special precautions for disposal and other handling

Based on its mechanism of action, this medicinal product may harm a developing foetus; therefore, women who are pregnant or may be pregnant should not handle it without protection, e.g., gloves.

Any unused medicinal product or waste material should be disposed of in accordance with local requirements. This medicinal product may pose a risk to the aquatic environment (see section 5.3).

7. MARKETING AUTHORISATION HOLDER

Janssen-Cilag International NV Turnhoutseweg 30 B-2340 Beerse Belgium

8. MARKETING AUTHORISATION NUMBER(S)

EU/1/11/714/001

9. DATE OF FIRST AUTHORISATION/RENEWAL OF THE AUTHORISATION

Date of first authorisation: 05 September 2011

Date of latest renewal: 26 May 2016

10. DATE OF REVISION OF THE TEXT

Detailed information on this medicinal product is available on the website of the European Medicines Agency http://www.ema.europa.eu.

1. NAME OF THE MEDICINAL PRODUCT

ZYTIGA 500 mg film-coated tablets

2. QUALITATIVE AND QUANTITATIVE COMPOSITION

Each film-coated tablet contains 500 mg of abiraterone acetate.

Excipients with known effect

Each film-coated tablet contains 253.2 mg of lactose and 13.5 mg of sodium.

For the full list of excipients, see section 6.1.

3. PHARMACEUTICAL FORM

Film-coated tablet

Purple, oval-shaped, film-coated tablets (20 mm long by 10 mm wide), debossed with "AA" on one side and "500" on the other side.

4. CLINICAL PARTICULARS

4.1 Therapeutic indications

ZYTIGA is indicated with prednisone or prednisolone for:

- the treatment of metastatic castration resistant prostate cancer in adult men who are asymptomatic or mildly symptomatic after failure of androgen deprivation therapy in whom chemotherapy is not yet clinically indicated (see section 5.1)
- the treatment of metastatic castration resistant prostate cancer in adult men whose disease has progressed on or after a docetaxel-based chemotherapy regimen.

4.2 Posology and method of administration

This medicinal product should be prescribed by an appropriate healthcare professional.

Posology

The recommended dose is 1,000 mg (two 500 mg tablets) as a single daily dose that must not be taken with food (see "Method of administration" below). Taking the tablets with food increases systemic exposure to abiraterone (see sections 4.5 and 5.2).

ZYTIGA is to be taken with low dose prednisone or prednisolone. The recommended dose of prednisone or prednisolone is 10 mg daily.

Medical castration with luteinising hormone releasing hormone (LHRH) analogue should be continued during treatment in patients not surgically castrated.

Serum transaminases should be measured prior to starting treatment, every two weeks for the first three months of treatment and monthly thereafter. Blood pressure, serum potassium and fluid retention should be monitored monthly. However, patients with a significant risk for congestive heart failure should be monitored every 2 weeks for the first three months of treatment and monthly thereafter (see section 4.4).

In patients with pre-existing hypokalaemia or those that develop hypokalaemia whilst being treated with ZYTIGA, consider maintaining the patient's potassium level at \geq 4.0 mM.

For patients who develop Grade ≥ 3 toxicities including hypertension, hypokalaemia, oedema and other non-mineralocorticoid toxicities, treatment should be withheld and appropriate medical management should be instituted. Treatment with ZYTIGA should not be reinitiated until symptoms of the toxicity have resolved to Grade 1 or baseline.

In the event of a missed daily dose of either ZYTIGA, prednisone or prednisolone, treatment should be resumed the following day with the usual daily dose.

Hepatotoxicity

For patients who develop hepatotoxicity during treatment (alanine aminotransferase [ALT] increases or aspartate aminotransferase [AST] increases above 5 times the upper limit of normal [ULN]), treatment should be withheld immediately (see section 4.4). Re-treatment following return of liver function tests to the patient's baseline may be given at a reduced dose of 500 mg (one tablet) once daily. For patients being re-treated, serum transaminases should be monitored at a minimum of every two weeks for three months and monthly thereafter. If hepatotoxicity recurs at the reduced dose of 500 mg daily, treatment should be discontinued.

If patients develop severe hepatotoxicity (ALT or AST 20 times the ULN) anytime while on therapy, treatment should be discontinued and patients should not be re-treated.

Hepatic impairment

No dose adjustment is necessary for patients with pre-existing mild hepatic impairment, Child-Pugh Class A.

Moderate hepatic impairment (Child-Pugh Class B) has been shown to increase the systemic exposure to abiraterone by approximately four-fold following single oral doses of abiraterone acetate 1,000 mg (see section 5.2). There are no data on the clinical safety and efficacy of multiple doses of abiraterone acetate when administered to patients with moderate or severe hepatic impairment (Child-Pugh Class B or C). No dose adjustment can be predicted. The use of ZYTIGA should be cautiously assessed in patients with moderate hepatic impairment, in whom the benefit clearly should outweigh the possible risk (see sections 4.2 and 5.2). ZYTIGA should not be used in patients with severe hepatic impairment (see sections 4.3, 4.4 and 5.2).

Renal impairment

No dose adjustment is necessary for patients with renal impairment (see section 5.2). However, there is no clinical experience in patients with prostate cancer and severe renal impairment. Caution is advised in these patients (see section 4.4).

Paediatric population

There is no relevant use of ZYTIGA in the paediatric population.

Method of administration

ZYTIGA is for oral use.

The tablets should be taken at least two hours after eating and no food should be eaten for at least one hour after taking the tablets. These should be swallowed whole with water.

4.3 Contraindications

- Hypersensitivity to the active substance or to any of the excipients listed in section 6.1.
- Women who are or may potentially be pregnant (see section 4.6).
- Severe hepatic impairment [Child-Pugh Class C (see sections 4.2, 4.4 and 5.2)].

4.4 Special warnings and precautions for use

<u>Hypertension, hypokalaemia, fluid retention and cardiac failure due to mineralocorticoid excess</u> ZYTIGA may cause hypertension, hypokalaemia and fluid retention (see section 4.8) as a consequence of increased mineralocorticoid levels resulting from CYP17 inhibition (see section 5.1).

Co-administration of a corticosteroid suppresses adrenocorticotropic hormone (ACTH) drive, resulting in a reduction in incidence and severity of these adverse reactions. Caution is required in treating patients whose underlying medical conditions might be compromised by increases in blood pressure, hypokalaemia (e.g., those on cardiac glycosides), or fluid retention (e.g., those with heart failure), severe or unstable angina pectoris, recent myocardial infarction or ventricular arrhythmia and those with severe renal impairment.

ZYTIGA should be used with caution in patients with a history of cardiovascular disease. The phase 3 studies conducted with ZYTIGA excluded patients with uncontrolled hypertension, clinically significant heart disease as evidenced by myocardial infarction, or arterial thrombotic events in the past 6 months, severe or unstable angina, or New York Heart Association Class (NYHA) III or IV heart failure (study 301) or Class II to IV heart failure (study 302) or cardiac ejection fraction measurement of < 50%. In study 302 patients with atrial fibrillation, or other cardiac arrhythmia requiring medical therapy were excluded. Safety in patients with left ventricular ejection fraction (LVEF) < 50% or NYHA Class III or IV heart failure (in study 301) or NYHA Class II to IV heart failure (in study 302) was not established (see sections 4.8 and 5.1).

Before treating patients with a significant risk for congestive heart failure (e.g.a history of cardiac failure, uncontrolled hypertension, or cardiac events such as ischaemic heart disease), consider obtaining an assessment of cardiac function (e.g. echocardiogram). Before treatment with ZYTIGA, cardiac failure should be treated and cardiac function optimised. Hypertension, hypokalaemia and fluid retention should be corrected and controlled. During treatment, blood pressure, serum potassium, fluid retention (weight gain, peripheral oedema), and other signs and symptoms of congestive heart failure should be monitored every 2 weeks for 3 months, then monthly thereafter and abnormalities corrected. QT prolongation has been observed in patients experiencing hypokalaemia in association with ZYTIGA treatment. Assess cardiac function as clinically indicated, institute appropriate management and consider discontinuation of this treatment if there is a clinically significant decrease in cardiac function (see section4.2).

Hepatotoxicity and hepatic impairment

Marked increases in liver enzymes leading to treatment discontinuation or dose modification occurred in controlled clinical studies (see section 4.8). Serum transaminase levels should be measured prior to starting treatment, every two weeks for the first three months of treatment, and monthly thereafter. If clinical symptoms or signs suggestive of hepatotoxicity develop, serum transaminases should be measured immediately. If at any time the ALT or AST rises above 5 times the ULN, treatment should be interrupted immediately and liver function closely monitored. Re-treatment may take place only after return of liver function tests to the patient's baseline and at a reduced dose level (see section 4.2).

If patients develop severe hepatotoxicity (ALT or AST 20 times the ULN) anytime while on therapy, treatment should be discontinued and patients should not be re-treated.

Patients with active or symptomatic viral hepatitis were excluded from clinical trials; thus, there are no data to support the use of ZYTIGA in this population.

There are no data on the clinical safety and efficacy of multiple doses of abiraterone acetate when administered to patients with moderate or severe hepatic impairment (Child-Pugh Class B or C). The use of ZYTIGA should be cautiously assessed in patients with moderate hepatic impairment, in whom the benefit clearly should outweigh the possible risk (see sections 4.2 and 5.2). ZYTIGA should not be used in patients with severe hepatic impairment (see sections 4.2, 4.3 and 5.2).

There have been rare post-marketing reports of acute liver failure and hepatitis fulminant, some with fatal outcome (see section 4.8).

Corticosteroid withdrawal and coverage of stress situations

Caution is advised and monitoring for adrenocortical insufficiency should occur if patients are withdrawn from prednisone or prednisolone. If ZYTIGA is continued after corticosteroids are withdrawn, patients should be monitored for symptoms of mineralocorticoid excess (see information above).

In patients on prednisone or prednisolone who are subjected to unusual stress, an increased dose of corticosteroids may be indicated before, during and after the stressful situation.

Bone density

Decreased bone density may occur in men with metastatic advanced prostate cancer (castration resistant prostate cancer). The use of ZYTIGA in combination with a glucocorticoid could increase this effect.

Prior use of ketoconazole

Lower rates of response might be expected in patients previously treated with ketoconazole for prostate cancer.

Hyperglycaemia

The use of glucocorticoids could increase hyperglycaemia, therefore blood sugar should be measured frequently in patients with diabetes.

Use with chemotherapy

The safety and efficacy of concomitant use of ZYTIGA with cytotoxic chemotherapy has not been established (see section 5.1).

Intolerance to excipients

This medicinal product contains lactose. Patients with rare hereditary problems of galactose intolerance, the Lapp lactase deficiency or glucose-galactose malabsorption should not take this medicine. This medicinal product also contains more than 1.18 mmol (or 27 mg) sodium per dose of two tablets. To be taken into consideration by patients on a controlled sodium diet.

Potential risks

Anaemia and sexual dysfunction may occur in men with metastatic castration resistant prostate cancer including those undergoing treatment with ZYTIGA.

Skeletal muscle effects

Cases of myopathy have been reported in patients treated with ZYTIGA. Some patients had rhabdomyolysis with renal failure. Most cases developed within the first month of treatment and recovered after ZYTIGA withdrawal. Caution is recommended in patients concomitantly treated with medicinal products known to be associated with myopathy/rhabdomyolysis.

<u>Interactions</u> with other medicinal products

Strong inducers of CYP3A4 during treatment are to be avoided unless there is no therapeutic alternative, due to risk of decreased exposure to abiraterone (see section 4.5).

4.5 Interaction with other medicinal products and other forms of interaction

Effect of food on abiraterone acetate

Administration with food significantly increases the absorption of abiraterone acetate. The efficacy and safety when given with food have not been established therefore this medicinal product must not be taken with food (see sections 4.2 and 5.2).

Interactions with other medicinal products

Potential for other medicinal products to affect abiraterone exposures

In a clinical pharmacokinetic interaction study of healthy subjects pretreated with a strong CYP3A4 inducer rifampicin, 600 mg daily for 6 days followed by a single dose of abiraterone acetate 1,000 mg, the mean plasma AUC_{∞} of abiraterone was decreased by 55%.

Strong inducers of CYP3A4 (e.g., phenytoin, carbamazepine, rifampicin, rifabutin, rifapentine, phenobarbital, St John's wort [*Hypericum perforatum*]) during treatment are to be avoided, unless there is no therapeutic alternative.

In a separate clinical pharmacokinetic interaction study of healthy subjects, co-administration of ketoconazole, a strong inhibitor of CYP3A4, had no clinically meaningful effect on the pharmacokinetics of abiraterone.

Potential to affect exposures to other medicinal products

Abiraterone is an inhibitor of the hepatic drug-metabolising enzymes CYP2D6 and CYP2C8. In a study to determine the effects of abiraterone acetate (plus prednisone) on a single dose of the CYP2D6 substrate dextromethorphan, the systemic exposure (AUC) of dextromethorphan was increased approximately 2.9 fold. The AUC_{24} for dextrorphan, the active metabolite of dextromethorphan, increased approximately 33%.

Caution is advised when administering with medicinal products activated by or metabolised by CYP2D6, particularly with medicinal products that have a narrow therapeutic index. Dose reduction of medicinal products with a narrow therapeutic index that are metabolised by CYP2D6 should be considered. Examples of medicinal products metabolised by CYP2D6 include metoprolol, propranolol, desipramine, venlafaxine, haloperidol, risperidone, propafenone, flecainide, codeine, oxycodone and tramadol (the latter three medicinal products requiring CYP2D6 to form their active analgesic metabolites).

In a CYP2C8 drug-drug interaction trial in healthy subjects, the AUC of pioglitazone was increased by 46% and the AUCs for M-III and M-IV, the active metabolites of pioglitazone, each decreased by 10% when pioglitazone was given together with a single dose of 1,000 mg abiraterone acetate. Although these results indicate that no clinically meaningful increases in exposure are expected when ZYTIGA is combined with medicinal products that are predominantly eliminated by CYP2C8, patients should be monitored for signs of toxicity related to a CYP2C8 substrate with a narrow therapeutic index if used concomitantly.

In vitro, the major metabolites abiraterone sulphate and N-oxide abiraterone sulphate were shown to inhibit the hepatic uptake transporter OATP1B1 and as a consequence it may increase the concentrations of medicinal products eliminated by OATP1B1. There are no clinical data available to confirm transporter based interaction.

Use with products known to prolong QT interval

Since androgen deprivation treatment may prolong the QT interval, caution is advised when administering ZYTIGA with medicinal products known to prolong the QT interval or medicinal products able to induce torsades de pointes such as class IA (e.g. quinidine, disopyramide) or class III (e.g. amiodarone, sotalol, dofetilide, ibutilide) antiarrhythmic medicinal products, methadone, moxifloxacin, antipsychotics, etc.

Use with Spironolactone

Spironolactone binds to the androgen receptor and may increase prostate specific antigen (PSA) levels. Use with ZYTIGA is not recommended (see section 5.1).

4.6 Fertility, pregnancy and lactation

Women of childbearing potential

There are no human data on the use of ZYTIGA in pregnancy and this medicinal product is not for use in women of childbearing potential.

Contraception in males and females

It is not known whether abiraterone or its metabolites are present in semen. A condom is required if the patient is engaged in sexual activity with a pregnant woman. If the patient is engaged in sex with a woman of childbearing potential, a condom is required along with another effective contraceptive method. Studies in animals have shown reproductive toxicity (see section 5.3).

Pregnancy

ZYTIGA is not for use in women and is contraindicated in women who are or may potentially be pregnant (see section 4.3 and 5.3).

Breast-feeding

ZYTIGA is not for use in women.

Fertility

Abiraterone affected fertility in male and female rats, but these effects were fully reversible (see section 5.3).

4.7 Effects on ability to drive and use machines

ZYTIGA has no or negligible influence on the ability to drive and use machines.

4.8 Undesirable effects

Summary of the safety profile

The most common adverse reactions seen are peripheral oedema, hypokalaemia, hypertension and urinary tract infection.

Other important adverse reactions include, cardiac disorders, hepatotoxicity, fractures, and allergic alveolitis.

ZYTIGA may cause hypertension, hypokalaemia and fluid retention as a pharmacodynamic consequence of its mechanism of action. In clinical studies, anticipated mineralocorticoid adverse reactions were seen more commonly in patients treated with abiraterone acetate than in patients treated with placebo: hypokalaemia 21% vs.11%, hypertension 16% vs. 11% and fluid retention (peripheral oedema) 26% vs. 20%, respectively. In patients treated with abiraterone acetate, CTCAE (version 3.0) Grades 3 and 4 hypokalaemia and CTCAE (version 3.0) Grades 3 and 4 hypertension were observed in 4% and 2% of patients, respectively. Mineralocorticoid reactions generally were able to be successfully managed medically. Concomitant use of a corticosteroid reduces the incidence and severity of these adverse reactions (see section 4.4).

<u>Tabulated list of adverse reactions</u>

In studies of patients with metastatic advanced prostate cancer who were using an LHRH analogue, or were previously treated with orchiectomy, ZYTIGA was administered at a dose of 1,000 mg daily in combination with low dose prednisone or prednisolone (10 mg daily).

Adverse reactions observed during clinical studies and post-marketing experience are listed below by frequency category. Frequency categories are defined as follows: very common ($\geq 1/10$); common ($\geq 1/100$ to < 1/10); uncommon ($\geq 1/1,000$ to < 1/10); rare ($\geq 1/10,000$ to < 1/1,000); very rare (< 1/10,000) and not known (frequency cannot be estimated from the available data).

Within each frequency grouping, undesirable effects are presented in order of decreasing seriousness.

Table 1: Adverse reactions identified in clinical studies and post-marketing

ical studies and post-marketing
Adverse reaction and frequency
very common: urinary tract infection
common: sepsis
uncommon: adrenal insufficiency
very common: hypokalaemia
common: hypertriglyceridaemia
common: cardiac failure*, angina pectoris,
arrhythmia, atrial fibrillation, tachycardia
not known: myocardial infarction,
QT prolongation (see sections 4.4 and 4.5)
very common: hypertension
rare: allergic alveolitis ^a
very common: diarrhoea
common: dyspepsia
common: alanine aminotransferase increased,
aspartate aminotransferase increased
rare: hepatitis fulminant, acute hepatic failure
common: rash
uncommon: myopathy, rhabdomyolysis
common: haematuria
very common: oedema peripheral
common: fractures**

- * Cardiac failure also includes congestive heart failure, left ventricular dysfunction and ejection fraction decreased
- ** Fractures includes all fractures with the exception of pathological fracture

The following CTCAE (version 3.0) Grade 3 adverse reactions occurred in patients treated with abiraterone acetate: hypokalaemia 3%; urinary tract infection, alanine aminotransferase increased, hypertension, aspartate aminotransferase increased, fractures 2%; peripheral oedema, cardiac failure, and atrial fibrillation 1% each. CTCAE (version 3.0) Grade 3 hypertriglyceridaemia and angina pectoris occurred in < 1% of patients. CTCAE (version 3.0) Grade 4 peripheral oedema, hypokalaemia, urinary tract infection, cardiac failure and fractures occurred in < 1% of patients.

Description of selected adverse reactions

Cardiovascular reactions

Both phase 3 studies excluded patients with uncontrolled hypertension, clinically significant heart disease as evidenced by myocardial infarction, or arterial thrombotic events in the past 6 months, severe or unstable angina, or NYHA Class III or IV heart failure (study 301) or Class II to IV heart failure (study 302) or cardiac ejection fraction measurement of < 50%. All patients enrolled (both active and placebo-treated patients) were concomitantly treated with androgen deprivation therapy, predominantly with the use of LHRH analogues, which has been associated with diabetes, myocardial infarction, cerebrovascular accident and sudden cardiac death. The incidence of cardiovascular adverse reactions in the phase 3 studies in patients taking abiraterone acetate versus patients taking placebo were as follows: hypertension 14.5% vs. 10.5%, atrial fibrillation 3.4% vs. 3.4%, tachycardia 2.8% vs. 1.7%, angina pectoris 1.9% vs. 0.9%, cardiac failure 1.9% vs. 0.6%, and arrhythmia 1.1% vs. 0.4%.

Hepatotoxicity

Hepatotoxicity with elevated ALT, AST and total bilirubin has been reported in patients treated with abiraterone acetate. Across all clinical studies, liver function test elevations (ALT or AST increases of

a Spontaneous reports from post-marketing experience

> 5 x ULN or bilirubin increases > 1.5 x ULN) were reported in approximately 4% of patients who received abiraterone acetate, typically during the first 3 months after starting treatment. In the 301 clinical study, patients whose baseline ALT or AST were elevated were more likely to experience liver function test elevations than those beginning with normal values. When elevations of either ALT or AST > 5 x ULN, or elevations in bilirubin > 3 x ULN were observed, abiraterone acetate was withheld or discontinued. In two instances marked increases in liver function tests occurred (see section 4.4). These two patients with normal baseline hepatic function, experienced ALT or AST elevations 15 to 40 x ULN and bilirubin elevations 2 to 6 x ULN. Upon discontinuation of treatment, both patients had normalisation of their liver function tests and one patient was re-treated without recurrence of the elevations. In study 302, Grade 3 or 4 ALT or AST elevations were observed in 35 (6.5%) patients treated with abiraterone acetate. Aminotransferase elevations resolved in all but 3 patients (2 with new multiple liver metastases and 1 with AST elevation approximately 3 weeks after the last dose of abiraterone acetate). Treatment discontinuations due to ALT and AST increases were reported in 1.7% and 1.3% of patients treated with abiraterone acetate and 0.2% and 0% of patients treated with placebo, respectively; no deaths were reported due to hepatotoxicity event.

In clinical trials, the risk for hepatotoxicity was mitigated by exclusion of patients with baseline hepatitis or significant abnormalities of liver function tests. In the 301 trial, patients with baseline ALT and AST \geq 2.5 x ULN in the absence of liver metastases and > 5 x ULN in the presence of liver metastases were excluded. In the 302 trial, patients with liver metastases were not eligible and patients with baseline ALT and AST \geq 2.5 x ULN were excluded. Abnormal liver function tests developing in patients participating in clinical trials were vigorously managed by requiring treatment interruption and permitting re-treatment only after return of liver function tests to the patient's baseline (see section 4.2). Patients with elevations of ALT or AST > 20 x ULN were not re-treated. The safety of re-treatment in such patients is unknown. The mechanism for hepatotoxicity is not understood.

Reporting of suspected adverse reactions

Reporting suspected adverse reactions after authorisation of the medicinal product is important. It allows continued monitoring of the benefit/risk balance of the medicinal product. Healthcare professionals are asked to report any suspected adverse reactions via the national reporting system listed in Appendix V.

4.9 Overdose

Human experience of overdose with ZYTIGA is limited.

There is no specific antidote. In the event of an overdose, administration should be withheld and general supportive measures undertaken, including monitoring for arrhythmias, hypokalaemia and for signs and symptoms of fluid retention. Liver function also should be assessed.

5. PHARMACOLOGICAL PROPERTIES

5.1 Pharmacodynamic properties

Pharmacotherapeutic group: endocrine therapy, other hormone antagonists and related agents, ATC code: L02BX03

Mechanism of action

Abiraterone acetate (ZYTIGA) is converted *in vivo* to abiraterone, an androgen biosynthesis inhibitor. Specifically, abiraterone selectively inhibits the enzyme 17α -hydroxylase/C17,20-lyase (CYP17). This enzyme is expressed in and is required for androgen biosynthesis in testicular, adrenal and prostatic tumour tissues. CYP17 catalyses the conversion of pregnenolone and progesterone into testosterone precursors, DHEA and androstenedione, respectively, by 17α -hydroxylation and cleavage

of the C17,20 bond. CYP17 inhibition also results in increased mineralocorticoid production by the adrenals (see section 4.4).

Androgen-sensitive prostatic carcinoma responds to treatment that decreases androgen levels. Androgen deprivation therapies, such as treatment with LHRH analogues or orchiectomy, decrease androgen production in the testes but do not affect androgen production by the adrenals or in the tumour. Treatment with ZYTIGA decreases serum testosterone to undetectable levels (using commercial assays) when given with LHRH analogues (or orchiectomy).

Pharmacodynamic effects

ZYTIGA decreases serum testosterone and other androgens to levels lower than those achieved by the use of LHRH analogues alone or by orchiectomy. This results from the selective inhibition of the CYP17 enzyme required for androgen biosynthesis. PSA serves as a biomarker in patients with prostate cancer. In a phase 3 clinical study of patients who failed prior chemotherapy with taxanes, 38% of patients treated with abiraterone acetate, versus 10% of patients treated with placebo, had at least a 50% decline from baseline in PSA levels.

Clinical efficacy and safety

Efficacy was established in two randomised placebo-controlled multicentre phase 3 clinical studies (studies 301 and 302) of patients with metastatic castration resistant prostate cancer. Study 302 enrolled docetaxel naïve patients; whereas, study 301 enrolled patients who had received prior docetaxel. Patients were using an LHRH analogue or were previously treated with orchiectomy. In the active treatment arm, ZYTIGA was administered at a dose of 1,000 mg daily in combination with low dose prednisone or prednisolone 5 mg twice daily. Control patients received placebo and low dose prednisone or prednisolone 5 mg twice daily.

Changes in PSA serum concentration independently do not always predict clinical benefit. Therefore, in both studies it was recommended that patients be maintained on their study treatments until discontinuation criteria were met as specified below for each study.

In both studies spironolactone use was not allowed as spironolactone binds to the androgen receptor and may increase PSA levels.

Study 302 (chemotherapy naïve patients)

This study enrolled chemotherapy naïve patients who were asymptomatic or mildly symptomatic and for whom chemotherapy was not yet clinically indicated. A score of 0-1 on Brief Pain Inventory-Short Form (BPI-SF) worst pain in last 24 hours was considered asymptomatic, and a score of 2-3 was considered mildly symptomatic.

In study 302, (n = 1,088) the median age of enrolled patients was 71 years for patients treated with ZYTIGA plus prednisone or prednisolone and 70 years for patients treated with placebo plus prednisone or prednisolone. The number of patients treated with ZYTIGA by racial group was Caucasian 520 (95.4%), Black 15 (2.8%), Asian 4 (0.7%) and other 6 (1.1%). The Eastern Cooperative Oncology Group (ECOG) performance status was 0 for 76% of patients, and 1 for 24% of patients in both arms. Fifty percent of patients had only bone metastases, an additional 31% of patients had bone and soft tissue or lymph node metastases and 19% of patients had only soft tissue or lymph node metastases. Patients with visceral metastases were excluded. Co-primary efficacy endpoints were overall survival and radiographic progression-free survival (rPFS). In addition to the co-primary endpoint measures, benefit was also assessed using time to opiate use for cancer pain, time to initiation of cytotoxic chemotherapy, time to deterioration in ECOG performance score by ≥ 1 point and time to PSA progression based on Prostate Cancer Working Group-2 (PCWG2) criteria. Study treatments were discontinued at the time of unequivocal clinical progression. Treatments could also be discontinued at the time of confirmed radiographic progression at the discretion of the investigator.

Radiographic progression free survival (rPFS) was assessed with the use of sequential imaging studies as defined by PCWG2 criteria (for bone lesions) and modified Response Evaluation Criteria In Solid Tumors (RECIST) criteria (for soft tissue lesions). Analysis of rPFS utilised centrally-reviewed radiographic assessment of progression.

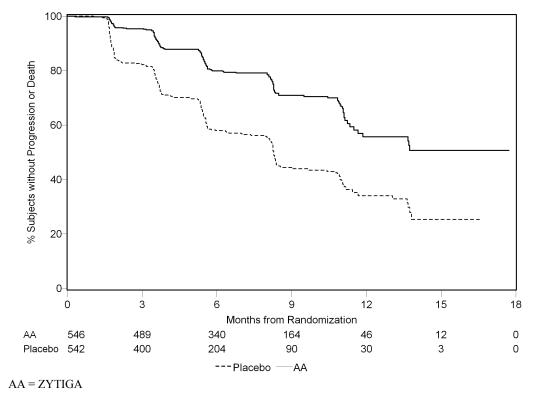
At the planned rPFS analysis there were 401 events, 150 (28%) of patients treated with ZYTIGA and 251 (46%) of patients treated with placebo had radiographic evidence of progression or had died. A significant difference in rPFS between treatment groups was observed (see Table 2 and Figure 1).

Table 2: Study 302: Radiographic progression-free survival of patients treated with either ZYTIGA or placebo in combination with prednisone or prednisolone plus LHRH analogues or prior orchiectomy

	ZYTIGA	Placebo
	(N = 546)	(N=542)
Radiographic		
Progression-free Survival		
(rPFS)		
Progression or death	150 (28%)	251 (46%)
Median rPFS in months	Not reached	8.3
(95% CI)	(11.66; NE)	(8.12; 8.54)
p-value*	< 0.	0001
Hazard ratio** (95% CI)	0.425 (0.3	347; 0.522)

NE = Not estimated

Figure 1: Kaplan Meier curves of radiographic progression-free survival in patients treated with either ZYTIGA or placebo in combination with prednisone or prednisolone plus LHRH analogues or prior orchiectomy



However, subject data continued to be collected through the date of the second interim analysis of Overall survival (OS). The investigator radiographic review of rPFS performed as a follow up sensitivity analysis is presented in Table 3 and Figure 2.

^{*} p-value is derived from a log-rank test stratified by baseline ECOG score (0 or 1)

^{**} Hazard ratio < 1 favours ZYTIGA

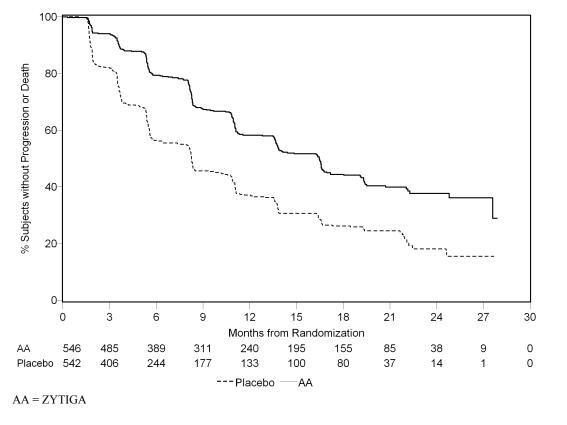
Six hundred and seven (607) subjects had radiographic progression or died: 271 (50%) in the abiraterone acetate group and 336 (62%) in the placebo group. Treatment with abiraterone acetate decreased the risk of radiographic progression or death by 47% compared with placebo (HR = 0.530; 95% CI: [0.451; 0.623], p < 0.0001). The median rPFS was 16.5 months in the abiraterone acetate group and 8.3 months in the placebo group.

Table 3: Study 302: Radiographic progression-free survival of patients treated with either ZYTIGA or placebo in combination with prednisone or prednisolone plus LHRH analogues or prior orchiectomy (At second interim analysis of OS-Investigator Review)

	ZYTIGA	Placebo
	(N = 546)	(N=542)
Radiographic		
Progression-free Survival		
(rPFS)		
Progression or death	271 (50%)	336 (62%)
Median rPFS in months	16.5	8.3
(95% CI)	(13.80; 16.79)	(8.05; 9.43)
p-value*	< 0.0	0001
Hazard ratio** (95% CI)	0.530 (0.4	51; 0.623)

^{*} p-value is derived from a log-rank test stratified by baseline ECOG score (0 or 1)

Figure 2: Kaplan Meier curves of radiographic progression-free survival in patients treated with either ZYTIGA or placebo in combination with prednisone or prednisolone plus LHRH analogues or prior orchiectomy (At second interim analysis of OS-Investigator Review)



A planned interim analysis (IA) for OS was conducted after 333 deaths were observed. The study was unblinded based on the magnitude of clinical benefit observed and patients in the placebo group were offered treatment with ZYTIGA. Overall survival was longer for ZYTIGA than placebo with a 25%

^{**} Hazard ratio < 1 favours ZYTIGA

reduction in risk of death (HR = 0.752; 95% CI: [0.606; 0.934], p = 0.0097), but OS was not mature and interim results did not meet the pre-specified stopping boundary for statistical significance (see Table 4). Survival continued to be followed after this IA.

The planned final analysis for OS was conducted after 741 deaths were observed (median follow up of 49 months). Sixty-five percent (354 of 546) of patients treated with ZYTIGA, compared with 71% (387 of 542) of patients treated with placebo, had died. A statistically significant OS benefit in favour of the ZYTIGA-treated group was demonstrated with a 19.4% reduction in risk of death (HR = 0.806; 95% CI: [0.697; 0.931], p = 0.0033) and an improvement in median OS of 4.4 months (ZYTIGA 34.7 months, placebo 30.3 months) (see Table 4 and Figure 3). This improvement was demonstrated even though 44% of patients in the placebo arm received ZYTIGA as subsequent therapy.

Table 4: Study 302: Overall survival of patients treated with either ZYTIGA or placebo in combination with prednisone or prednisolone plus LHRH analogues or prior orchiectomy


	ZYTIGA	Placebo
	(N = 546)	(N=542)
Interim survival analysis		
Deaths (%)	147 (27%)	186 (34%)
Median survival (months)	Not reached	27.2
(95% CI)	(NE; NE)	(25.95; NE)
p-value*	0.0097	
Hazard ratio** (95% CI)	0.752 (0.606; 0.934)	
Final survival analysis		
Deaths	354 (65%)	387 (71%)
Median overall survival in months (95% CI)	34.7 (32.7; 36.8)	30.3 (28.7; 33.3)
p-value*	0.0033	
Hazard ratio** (95% CI)	0.806 (0.697; 0.931)	

NE = Not Estimated

^{*} p-value is derived from a log-rank test stratified by baseline ECOG score (0 or 1)

^{**} Hazard ratio < 1 favours ZYTIGA

Figure 3: Kaplan Meier survival curves of patients treated with either ZYTIGA or placebo in combination with prednisone or prednisolone plus LHRH analogues or prior orchiectomy, final analysis



In addition to the observed improvements in overall survival and rPFS, benefit was demonstrated for ZYTIGA vs. placebo treatment in all secondary endpoint measures as follows:

Time to PSA progression based on PCWG2 criteria: The median time to PSA progression was 11.1 months for patients receiving ZYTIGA and 5.6 months for patients receiving placebo (HR = 0.488; 95% CI: [0.420; 0.568], p < 0.0001). The time to PSA progression was approximately doubled with ZYTIGA treatment (HR = 0.488). The proportion of subjects with a confirmed PSA response was greater in the ZYTIGA group than in the placebo group (62% vs. 24%; p < 0.0001). In subjects with measurable soft tissue disease, significantly increased numbers of complete and partial tumor responses were seen with ZYTIGA treatment.

Time to opiate use for cancer pain: The median time to opiate use for prostate cancer pain at the time of final analysis was 33.4 months for patients receiving ZYTIGA and was 23.4 months for patients receiving placebo (HR = 0.721; 95% CI: [0.614; 0.846], p < 0.0001).

Time to initiation of cytotoxic chemotherapy: The median time to initiation of cytotoxic chemotherapy was 25.2 months for patients receiving ZYTIGA and 16.8 months for patients receiving placebo (HR = 0.580; 95% CI: [0.487; 0.691], p < 0.0001).

Time to deterioration in ECOG performance score by ≥ 1 point: The median time to deterioration in ECOG performance score by ≥ 1 point was 12.3 months for patients receiving ZYTIGA and 10.9 months for patients receiving placebo (HR = 0.821; 95% CI: [0.714; 0.943], p = 0.0053).

The following study endpoints demonstrated a statistically significant advantage in favour of ZYTIGA treatment:

Objective response: Objective response was defined as the proportion of subjects with measurable disease achieving a complete or partial response according to RECIST criteria (baseline lymph node size was required to be ≥ 2 cm to be considered a target lesion). The proportion of subjects with measurable disease at baseline who had an objective response was 36% in the ZYTIGA group and 16% in the placebo group (p < 0.0001).

Pain: Treatment with ZYTIGA significantly reduced the risk of average pain intensity progression by 18% compared with placebo (p = 0.0490). The median time to progression was 26.7 months in the ZYTIGA group and 18.4 months in the placebo group.

Time to degradation in the FACT-P (Total Score): Treatment with ZYTIGA decreased the risk of FACT-P (Total Score) degradation by 22% compared with placebo (p = 0.0028). The median time to degradation in FACT-P (Total Score) was 12.7 months in the ZYTIGA group and 8.3 months in the placebo group.

Study 301 (patients who had received prior chemotherapy)

Study 301 enrolled patients who had received prior docetaxel. Patients were not required to show disease progression on docetaxel, as toxicity from this chemotherapy may have led to discontinuation. Patients were maintained on study treatments until there was PSA progression (confirmed 25% increase over the patient's baseline/nadir) together with protocol-defined radiographic progression and symptomatic or clinical progression. Patients with prior ketoconazole treatment for prostate cancer were excluded from this study. The primary efficacy endpoint was overall survival.

The median age of enrolled patients was 69 years (range 39-95). The number of patients treated with ZYTIGA by racial group was Caucasian 737 (93.2%), Black 28 (3.5%), Asian 11 (1.4%) and other 14 (1.8%). Eleven percent of patients enrolled had an ECOG performance score of 2; 70% had radiographic evidence of disease progression with or without PSA progression; 70% had received one prior cytotoxic chemotherapy and 30% received two. Liver metastasis was present in 11% of patients treated with ZYTIGA.

In a planned analysis conducted after 552 deaths were observed, 42% (333 of 797) of patients treated with ZYTIGA compared with 55% (219 of 398) of patients treated with placebo, had died. A statistically significant improvement in median overall survival was seen in patients treated with ZYTIGA (see Table 5).

Table 5: Overall survival of patients treated with either ZYTIGA or placebo in combination with prednisone or prednisolone plus LHRH analogues or prior orchiectomy

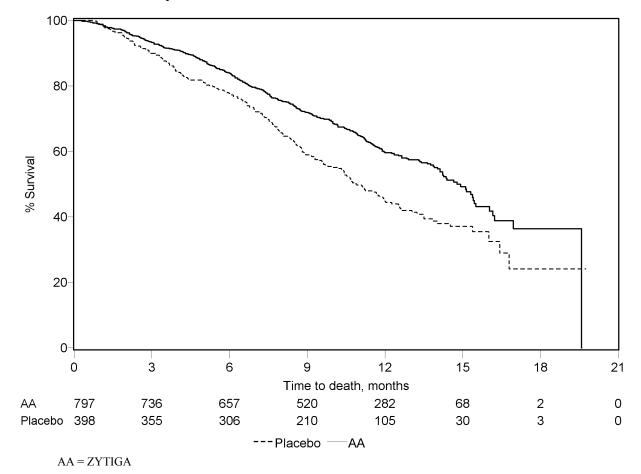
	ZYTIGA	Placebo
	(N = 797)	(N=398)
Primary Survival Analysis		
Deaths (%)	333 (42%)	219 (55%)
Median survival (months)	14.8 (14.1; 15.4)	10.9 (10.2; 12.0)
(95% CI)		
p-value ^a	< 0.	0001
Hazard ratio (95% CI) ^b	0.646 (0.543; 0.768)	
Updated Survival Analysis		
Deaths (%)	501 (63%)	274 (69%)
Median survival (months)	15.8 (14.8; 17.0)	11.2 (10.4; 13.1)
(95% CI)	13.6 (14.6, 17.0)	11.2 (10.4, 15.1)
Hazard ratio (95% CI) ^b	0.740 (0.638; 0.859)	
	·	

^a p-value is derived from a log-rank test stratified by ECOG performance status score (0-1 vs. 2), pain score (absent vs. present), number of prior chemotherapy regimens (1 vs. 2), and type of disease progression (PSA only vs. radiographic).

b Hazard ratio is derived from a stratified proportional hazards model. Hazard ratio < 1 favours ZYTIGA

At all evaluation time points after the initial few months of treatment, a higher proportion of patients treated with ZYTIGA remained alive, compared with the proportion of patients treated with placebo (see Figure 4).

Figure 4: Kaplan Meier survival curves of patients treated with either ZYTIGA or placebo in combination with prednisone or prednisolone plus LHRH analogues or prior orchiectomy



36

Subgroup survival analyses showed a consistent survival benefit for treatment with ZYTIGA (see Figure 5).

Median (months) Subgroup HR Variable 95% C.I. Ν AΑ Placebo (0.56, 0.79) All subjects ALL 14.8 0.66 1195 10.9 Baseline ECOG (0.53, 0.78) 0-1 15.3 11.7 0.64 1068 2 7.3 7 0.81 (0.53, 1.24)127 Baseline BPI <4 16.2 13 (0.50, 0.82)0.64 659 (0.53, 0.85)>=4 12.6 8.9 0.68 536 (0.51, 0.78) No. prior chemo regimens 1 15.4 11.5 0.63 833 2 14 10.3 0.74 (0.55, 0.99)362 Type of progression PSA only NE 12.3 (0.42, 0.82)363 Radiographic 14.2 10.4 0.69 (0.56, 0.84)832 Visceral disease at entry YES 12.6 8.4 0.70 (0.52, 0.94)353 (0.50, 0.76)0.62 NO 15.4 11.2 842 0.75 1.5 Favors Favors

Figure 5: Overall survival by subgroup: hazard ratio and 95% confidence interval

AA = ZYTIGA; BPI = Brief Pain Inventory; C.I. = confidence interval; ECOG = Eastern Cooperative Oncology Group performance score; HR = hazard ratio; NE = not evaluable

AA

In addition to the observed improvement in overall survival, all secondary study endpoints favoured ZYTIGA and were statistically significant after adjusting for multiple testing as follows:

Patients receiving ZYTIGA demonstrated a significantly higher total PSA response rate (defined as a $\geq 50\%$ reduction from baseline), compared with patients receiving placebo, 38% vs. 10%, p < 0.0001.

The median time to PSA progression was 10.2 months for patients treated with ZYTIGA and 6.6 months for patients treated with placebo (HR = 0.580; 95% CI: [0.462; 0.728], p < 0.0001).

The median radiographic progression-free survival was 5.6 months for patients treated with ZYTIGA and 3.6 months for patients who received placebo (HR = 0.673; 95% CI: [0.585; 0.776], p < 0.0001).

Pain

The proportion of patients with pain palliation was statistically significantly higher in the ZYTIGA group than in the placebo group (44% vs. 27%, p = 0.0002). A responder for pain palliation was defined as a patient who experienced at least a 30% reduction from baseline in the BPI-SF worst pain intensity score over the last 24 hours without any increase in analgesic usage score observed at two consecutive evaluations four weeks apart. Only patients with a baseline pain score of ≥ 4 and at least one post-baseline pain score were analysed (N = 512) for pain palliation.

A lower proportion of patients treated with ZYTIGA had pain progression compared to patients taking placebo at 6 (22% vs. 28%), 12 (30% vs. 38%) and 18 months (35% vs. 46%). Pain progression was defined as an increase from baseline of \geq 30% in the BPI-SF worst pain intensity score over the previous 24 hours without a decrease in analgesic usage score observed at two consecutive visits, or an increase of \geq 30% in analgesic usage score observed at two consecutive visits. The time to pain progression at the 25th percentile was 7.4 months in the ZYTIGA group, versus 4.7 months in the placebo group.

Skeletal-related events

A lower proportion of patients in the ZYTIGA group had skeletal-related events compared with the placebo group at 6 months (18% vs. 28%), 12 months (30% vs. 40%), and 18 months (35% vs. 40%). The time to first skeletal-related event at the 25th percentile in the ZYTIGA group was twice that of the control group at 9.9 months versus 4.9 months. A skeletal-related event was defined as a pathological fracture, spinal cord compression, palliative radiation to bone, or surgery to bone.

Paediatric population

The European Medicines Agency has waived the obligation to submit the results of studies with ZYTIGA in all subsets of the paediatric population in advanced prostate cancer. See section 4.2 for information on paediatric use.

5.2 Pharmacokinetic properties

Following administration of abiraterone acetate, the pharmacokinetics of abiraterone and abiraterone acetate have been studied in healthy subjects, patients with metastatic advanced prostate cancer and subjects without cancer with hepatic or renal impairment. Abiraterone acetate is rapidly converted *in vivo* to abiraterone, an androgen biosynthesis inhibitor (see section 5.1).

Absorption

Following oral administration of abiraterone acetate in the fasting state, the time to reach maximum plasma abiraterone concentration is approximately 2 hours.

Administration of abiraterone acetate with food, compared with administration in a fasted state, results in up to a 10-fold (AUC) and up to a 17-fold (C_{max}) increase in mean systemic exposure of abiraterone, depending on the fat content of the meal. Given the normal variation in the content and composition of meals, taking ZYTIGA with meals has the potential to result in highly variable exposures. Therefore, ZYTIGA must not be taken with food. It should be taken at least two hours after eating and no food should be eaten for at least one hour after taking ZYTIGA. The tablets should be swallowed whole with water (see section 4.2).

Distribution

The plasma protein binding of ¹⁴C-abiraterone in human plasma is 99.8%. The apparent volume of distribution is approximately 5,630 l, suggesting that abiraterone extensively distributes to peripheral tissues.

Biotransformation

Following oral administration of ¹⁴C-abiraterone acetate as capsules, abiraterone acetate is hydrolysed to abiraterone, which then undergoes metabolism including sulphation, hydroxylation and oxidation primarily in the liver. The majority of circulating radioactivity (approximately 92%) is found in the form of metabolites of abiraterone. Of 15 detectable metabolites, 2 main metabolites, abiraterone sulphate and N-oxide abiraterone sulphate, each represents approximately 43% of total radioactivity.

Elimination

The mean half-life of abiraterone in plasma is approximately 15 hours based on data from healthy subjects. Following oral administration of ¹⁴C-abiraterone acetate 1,000 mg, approximately 88% of the radioactive dose is recovered in faeces and approximately 5% in urine. The major compounds present in faeces are unchanged abiraterone acetate and abiraterone (approximately 55% and 22% of the administered dose, respectively).

Hepatic impairment

The pharmacokinetics of abiraterone acetate was examined in subjects with pre-existing mild or moderate hepatic impairment (Child-Pugh Class A and B, respectively) and in healthy control subjects. Systemic exposure to abiraterone after a single oral 1,000 mg dose increased by approximately 11% and 260% in subjects with mild and moderate pre-existing hepatic impairment,

respectively. The mean half-life of abiraterone is prolonged to approximately 18 hours in subjects with mild hepatic impairment and to approximately 19 hours in subjects with moderate hepatic impairment.

In another trial, the pharmacokinetics of abiraterone were examined in subjects with pre-existing severe (n = 8) hepatic impairment (Child-Pugh Class C) and in 8 healthy control subjects with normal hepatic function. The AUC to abiraterone increased by approximately 600% and the fraction of free drug increased by 80% in subjects with severe hepatic impairment compared to subjects with normal hepatic function.

No dose adjustment is necessary for patients with pre-existing mild hepatic impairment. The use of abiraterone acetate should be cautiously assessed in patients with moderate hepatic impairment in whom the benefit clearly should outweigh the possible risk (see sections 4.2 and 4.4). abiraterone acetate should not be used in patients with severe hepatic impairment (see sections 4.2, 4.3 and 4.4).

For patients who develop hepatotoxicity during treatment, suspension of treatment and dose adjustment may be required (see sections 4.2 and 4.4).

Renal impairment

The pharmacokinetics of abiraterone acetate was compared in patients with end-stage renal disease on a stable haemodialysis schedule versus matched control subjects with normal renal function. Systemic exposure to abiraterone after a single oral 1,000 mg dose did not increase in subjects with end-stage renal disease on dialysis. Administration in patients with renal impairment, including severe renal impairment, does not require dose reduction (see section 4.2). However, there is no clinical experience in patients with prostate cancer and severe renal impairment. Caution is advised in these patients.

5.3 Preclinical safety data

In all animal toxicity studies, circulating testosterone levels were significantly reduced. As a result, reduction in organ weights and morphological and/or histopathological changes in the reproductive organs, and the adrenal, pituitary and mammary glands were observed. All changes showed complete or partial reversibility. The changes in the reproductive organs and androgen-sensitive organs are consistent with the pharmacology of abiraterone. All treatment-related hormonal changes reversed or were shown to be resolving after a 4-week recovery period.

In fertility studies in both male and female rats, abiraterone acetate reduced fertility, which was completely reversible in 4 to 16 weeks after abiraterone acetate was stopped.

In a developmental toxicity study in the rat, abiraterone acetate affected pregnancy including reduced foetal weight and survival. Effects on the external genitalia were observed though abiraterone acetate was not teratogenic.

In these fertility and developmental toxicity studies performed in the rat, all effects were related to the pharmacological activity of abiraterone.

Aside from reproductive organ changes seen in all animal toxicology studies, non-clinical data reveal no special hazard for humans based on conventional studies of safety pharmacology, repeated dose toxicity, genotoxicity and carcinogenic potential. Abiraterone acetate was not carcinogenic in a 6-month study in the transgenic (Tg.rasH2) mouse. In a 24-month carcinogenicity study in the rat, abiraterone acetate increased the incidence of interstitial cell neoplasms in the testes. This finding is considered related to the pharmacological action of abiraterone and rat specific. Abiraterone acetate was not carcinogenic in female rats.

The active substance, abiraterone, shows an environmental risk for the aquatic environment, especially to fish.

6. PHARMACEUTICAL PARTICULARS

6.1 List of excipients

Tablet core

Microcrystalline cellulose (silicified) Croscarmellose sodium Hypromellose 2910 (15 mPa.S) Lactose monohydrate Magnesium stearate Colloidal anhydrous silica Sodium laurilsulfate

Film-coat

Iron oxide black (E172) Iron oxide red (E172) Macrogol 3350 Polyvinyl alcohol Talc Titanium dioxide

6.2 Incompatibilities

Not applicable.

6.3 Shelf life

2 years.

6.4 Special precautions for storage

This medicinal product does not require any special storage conditions.

6.5 Nature and contents of container

PVdC/PE/PVC/aluminum blister of 14 film-coated tablets in a cardboard wallet. Each carton contains (56 film-coated tablets) 4 wallets.

PVdC/PE/PVC/aluminum blister of 12 film-coated tablets in a cardboard wallet. Each carton contains (60 film-coated tablets) 5 wallets.

6.6 Special precautions for disposal

Any unused medicinal product or waste material should be disposed of in accordance with local requirements. This medicinal product may pose a risk to the aquatic environment (see section 5.3).

7. MARKETING AUTHORISATION HOLDER

Janssen-Cilag International NV Turnhoutseweg 30 B-2340 Beerse Belgium

8. MARKETING AUTHORISATION NUMBER(S)

EU/1/11/714/002 - 56 film-coated tablets (4 wallet packs of 14) EU/1/11/714/003 - 60 film-coated tablets (5 wallet packs of 12)

9. DATE OF FIRST AUTHORISATION/RENEWAL OF THE AUTHORISATION

Date of first authorisation: 05 September 2011

Date of latest renewal: 26 May 2016

10. DATE OF REVISION OF THE TEXT

Detailed information on this medicinal product is available on the website of the European Medicines Agency http://www.ema.europa.eu.

ANNEX II

- A. MANUFACTURER RESPONSIBLE FOR BATCH RELEASE
- B. CONDITIONS OR RESTRICTIONS REGARDING SUPPLY AND USE
- C. OTHER CONDITIONS AND REQUIREMENTS OF THE MARKETING AUTHORISATION
- D. CONDITIONS OR RESTRICTIONS WITH REGARD TO THE SAFE AND EFFECTIVE USE OF THE MEDICINAL PRODUCT

A. MANUFACTURER RESPONSIBLE FOR BATCH RELEASE

Name and address of the manufacturer responsible for batch release

Janssen-Cilag S.p.A. Via C. Janssen IT-04100 Borgo San Michele Latina Italy

B. CONDITIONS OR RESTRICTIONS REGARDING SUPPLY AND USE

Medicinal product subject to medical prescription.

C. OTHER CONDITIONS AND REQUIREMENTS OF THE MARKETING AUTHORISATION

• Periodic Safety Update Report

The requirements for submission of periodic safety update reports for this medicinal product are set out in the list of Union reference dates (EURD list) provided for under Article 107c(7) of Directive 2001/83/EC and any subsequent updates published on the European medicines web-portal.

D. CONDITIONS OR RESTRICTIONS WITH REGARD TO THE SAFE AND EFFECTIVE USE OF THE MEDICINAL PRODUCT

• Risk Management Plan (RMP)

The MAH shall perform the required pharmacovigilance activities and interventions detailed in the agreed RMP presented in Module 1.8.2 of the Marketing Authorisation and any agreed subsequent updates of the RMP.

An updated RMP should be submitted:

- At the request of the European Medicines Agency;
- Whenever the risk management system is modified, especially as the result of new information being received that may lead to a significant change to the benefit/risk profile or as the result of an important (pharmacovigilance or risk minimisation) milestone being reached.

ANNEX III LABELLING AND PACKAGE LEAFLET

A. LABELLING

1. NAME OF THE MEDICINAL PRODUCT
ZYTIGA 250 mg tablets abiraterone acetate
2. STATEMENT OF ACTIVE SUBSTANCE(S)
Each tablet contains 250 mg abiraterone acetate.
3. LIST OF EXCIPIENTS
Contains lactose and sodium. See leaflet for further information.
4. PHARMACEUTICAL FORM AND CONTENTS
120 tablets
5. METHOD AND ROUTE(S) OF ADMINISTRATION
Take ZYTIGA at least two hours after eating and do not eat anything for at least one hour after taking ZYTIGA. Read the package leaflet before use. Oral use.
6. SPECIAL WARNING THAT THE MEDICINAL PRODUCT MUST BE STORED OUT OF THE SIGHT AND REACH OF CHILDREN
Keep out of the sight and reach of children.
7. OTHER SPECIAL WARNING(S), IF NECESSARY
Women who are or may be pregnant should not handle ZYTIGA without gloves.
8. EXPIRY DATE
EXP

PARTICULARS TO APPEAR ON THE OUTER PACKAGING

CARTON 250 mg

9.	SPECIAL STORAGE CONDITIONS	
10.	SPECIAL PRECAUTIONS FOR DISPOSAL OF UNUSED MEDICINAL PRODUCTS OR WASTE MATERIALS DERIVED FROM SUCH MEDICINAL PRODUCTS, IF APPROPRIATE	
Disca	ard unused contents appropriately in accordance with local requirements.	
11.	NAME AND ADDRESS OF THE MARKETING AUTHORISATION HOLDER	
Turn	sen-Cilag International NV houtseweg 30 40 Beerse ium	
12.	MARKETING AUTHORISATION NUMBER(S)	
EU/1	/11/714/001	
13.	BATCH NUMBER	
BN		
14.	GENERAL CLASSIFICATION FOR SUPPLY	
15.	INSTRUCTIONS ON USE	
16.	INFORMATION IN BRAILLE	
ZYT	IGA 250 mg	
17.	UNIQUE IDENTIFIER – 2D BARCODE	
2D b	2D barcode carrying the unique identifier included.	
18.	UNIQUE IDENTIFIER - HUMAN READABLE DATA	
PC: SN: NN:		

NAME OF THE MEDICINAL PRODUCT 1. ZYTIGA 250 mg tablets abiraterone acetate 2. STATEMENT OF ACTIVE SUBSTANCE(S) Each tablet contains 250 mg abiraterone acetate. 3. LIST OF EXCIPIENTS Contains lactose and sodium. See leaflet for further information. 4. PHARMACEUTICAL FORM AND CONTENTS 120 tablets METHOD AND ROUTE(S) OF ADMINISTRATION 5. Take ZYTIGA at least two hours after eating and do not eat anything for at least one hour after taking ZYTIGA. Read the package leaflet before use. Oral use. 6. SPECIAL WARNING THAT THE MEDICINAL PRODUCT MUST BE STORED OUT OF THE SIGHT AND REACH OF CHILDREN Keep out of the sight and reach of children. 7. OTHER SPECIAL WARNING(S), IF NECESSARY Women who are or may be pregnant should not handle ZYTIGA without gloves. 8. **EXPIRY DATE**

PARTICULARS TO APPEAR ON THE IMMEDIATE PACKAGING

BOTTLE LABEL 250 mg

EXP

9.	SPECIAL STORAGE CONDITIONS
10.	SPECIAL PRECAUTIONS FOR DISPOSAL OF UNUSED MEDICINAL PRODUCTS
	OR WASTE MATERIALS DERIVED FROM SUCH MEDICINAL PRODUCTS, IF
	APPROPRIATE
Disc	ard unused contents appropriately in accordance with local requirements.
Disc	are unused contents appropriately in accordance with local requirements.
11.	NAME AND ADDRESS OF THE MARKETING AUTHORISATION HOLDER
Long	con Cilog International NV
	sen-Cilag International NV houtseweg 30
	40 Beerse
Belg	
12	MADIZETING AUTHODICATION NUMBER(C)
12.	MARKETING AUTHORISATION NUMBER(S)
EU/1	1/11/714/001
12	DATON NUMBER
13.	BATCH NUMBER
BN	
21,	
14.	GENERAL CLASSIFICATION FOR SUPPLY
15.	INSTRUCTIONS ON USE
1.0	INFORMATION IN DRAIL I F
16.	INFORMATION IN BRAILLE

CARTON 500 mg		
1. NAME OF THE MEDICINAL PRODUCT		
ZYTIGA 500 mg film-coated tablets abiraterone acetate		
2. STATEMENT OF ACTIVE SUBSTANCE(S)		
Each film-coated tablet contains 500 mg abiraterone acetate.		
3. LIST OF EXCIPIENTS		
Contains lactose and sodium. See leaflet for further information.		
4. PHARMACEUTICAL FORM AND CONTENTS		
56 film-coated tablets 60 film-coated tablets		
5. METHOD AND ROUTE(S) OF ADMINISTRATION		
Take ZYTIGA at least two hours after eating and do not eat anything for at least one hour after taking ZYTIGA. Read the package leaflet before use. Oral use.		
6. SPECIAL WARNING THAT THE MEDICINAL PRODUCT MUST BE STORED OUT OF THE SIGHT AND REACH OF CHILDREN		
Keep out of the sight and reach of children.		
7. OTHER SPECIAL WARNING(S), IF NECESSARY		
8. EXPIRY DATE		
EXP		

PARTICULARS TO APPEAR ON THE OUTER PACKAGING

9.	SPECIAL STORAGE CONDITIONS
10.	SPECIAL PRECAUTIONS FOR DISPOSAL OF UNUSED MEDICINAL PRODUCTS OR WASTE MATERIALS DERIVED FROM SUCH MEDICINAL PRODUCTS, IF APPROPRIATE
Disc	ard unused contents appropriately in accordance with local requirements.
10100	ara anasea contento appropriatory in accordance with focus requirements.
11.	NAME AND ADDRESS OF THE MARKETING AUTHORISATION HOLDER
Turn	sen-Cilag International NV houtseweg 30 40 Beerse ium
12.	MARKETING AUTHORISATION NUMBER(S)
	1/11/714/002 (56 film-coated tablets) 1/11/714/003 (60 film-coated tablets)
_0,	
13.	BATCH NUMBER
BN	
14.	GENERAL CLASSIFICATION FOR SUPPLY
15.	INSTRUCTIONS ON USE
10.	A TOTAL OFFICE OFFICE OF THE STATE OF THE ST
16.	INFORMATION IN BRAILLE
ZYT	IGA 500 mg
2.11	-0.1000 mg
17.	UNIQUE IDENTIFIER – 2D BARCODE
2D b	parcode carrying the unique identifier included.
10	UNIQUE IDENTIFIED HUMAN DE ADADI E DATA
18.	UNIQUE IDENTIFIER - HUMAN READABLE DATA
PC:	
SN: NN:	

WALLET 500 mg (30 days)	
1. NAME OF THE MEDICINAL PRODUCT	
ZYTIGA 500 mg film-coated tablets abiraterone acetate	
2. STATEMENT OF ACTIVE SUBSTANCE(S)	
Each film-coated tablet contains 500 mg abiraterone acetate.	
3. LIST OF EXCIPIENTS	
4. PHARMACEUTICAL FORM AND CONTENTS	
12 film-coated tablets	
5. METHOD AND ROUTE(S) OF ADMINISTRATION	
Fill in your weekdays	
Start date:	
Day	
Read the package leaflet before use. Take ZYTIGA at least two hours after eating and do not eat anything for at least one hour after taking ZYTIGA. Swallow the tablets whole with water. Do not break the tablets. Oral use.	
6. SPECIAL WARNING THAT THE MEDICINAL PRODUCT MUST BE STORED OUT OF THE SIGHT AND REACH OF CHILDREN	
Keep out of the sight and reach of children.	
7. OTHER SPECIAL WARNING(S), IF NECESSARY	
8 EXPIRY DATE	

PARTICULARS TO APPEAR ON THE IMMEDIATE PACKAGING

EXP

9. SPECIAL STORAGE CONDITIONS
10. SPECIAL PRECAUTIONS FOR DISPOSAL OF UNUSED MEDICINAL PRODUCTS OR WASTE MATERIALS DERIVED FROM SUCH MEDICINAL PRODUCTS, IF APPROPRIATE
Discard unused contents appropriately in accordance with local requirements.
11. NAME AND ADDRESS OF THE MARKETING AUTHORISATION HOLDER
Janssen-Cilag International NV Turnhoutseweg 30 B-2340 Beerse Belgium
12. MARKETING AUTHORISATION NUMBER(S)
EU/1/11/714/003
13. BATCH NUMBER
BN
14. GENERAL CLASSIFICATION FOR SUPPLY
15. INSTRUCTIONS ON USE
16. INFORMATION IN BRAILLE
ZYTIGA 500 mg

WALLET 500 mg (28 days) NAME OF THE MEDICINAL PRODUCT 1. ZYTIGA 500 mg film-coated tablets abiraterone acetate 2. STATEMENT OF ACTIVE SUBSTANCE(S) Each film-coated tablet contains 500 mg abiraterone acetate. 3. LIST OF EXCIPIENTS 4. PHARMACEUTICAL FORM AND CONTENTS 14 film-coated tablets 5. METHOD AND ROUTE(S) OF ADMINISTRATION Read the package leaflet before use. Take ZYTIGA at least two hours after eating and do not eat anything for at least one hour after taking ZYTIGA. Swallow the tablets whole with water. Do not break the tablets. Monday Tuesday Wednesday Thursday Friday

PARTICULARS TO APPEAR ON THE IMMEDIATE PACKAGING

6. SPECIAL WARNING THAT THE MEDICINAL PRODUCT MUST BE STORED OUT OF THE SIGHT AND REACH OF CHILDREN

Keep out of the sight and reach of children.

Saturday Sunday

Oral use

7. OTHER SPECIAL WARNING(S), IF NECESSARY

8.	EXPIRY DATE
EXP	
9.	SPECIAL STORAGE CONDITIONS
10.	SPECIAL PRECAUTIONS FOR DISPOSAL OF UNUSED MEDICINAL PRODUCTS OR WASTE MATERIALS DERIVED FROM SUCH MEDICINAL PRODUCTS, IF APPROPRIATE
Disca	ard unused contents appropriately in accordance with local requirements.
11.	NAME AND ADDRESS OF THE MARKETING AUTHORISATION HOLDER
Turn	sen-Cilag International NV houtseweg 30 40 Beerse ium
12.	MARKETING AUTHORISATION NUMBER(S)
EU/1	/11/714/002
13.	BATCH NUMBER
BN	
14.	GENERAL CLASSIFICATION FOR SUPPLY
15.	INSTRUCTIONS ON USE
16.	INFORMATION IN BRAILLE
ZYT	IGA 500 mg

PARTICULARS TO APPEAR ON BLISTERS or STRIPS
BLISTER 500 mg
1. NAME OF THE MEDICINAL PRODUCT
ZYTIGA 500 mg film-coated tablets abiraterone acetate
2. NAME OF THE MARKETING AUTHORISATION HOLDER
Janssen-Cilag International NV
3. EXPIRY DATE
EXP
4. BATCH NUMBER
BN
5. OTHER

B. PACKAGE LEAFLET

Package leaflet: Information for the user

ZYTIGA 250 mg tablets

abiraterone acetate

Read all of this leaflet carefully before you start taking this medicine because it contains important information for you.

- Keep this leaflet. You may need to read it again.
- If you have any further questions, ask your doctor or pharmacist.
- This medicine has been prescribed for you only. Do not pass it on to others. It may harm them, even if their signs of illness are the same as yours.
- If you get any side effects talk to your doctor or pharmacist. This includes any possible side effects not listed in this leaflet. See section 4.

What is in this leaflet:

- 1. What ZYTIGA is and what it is used for
- 2. What you need to know before you take ZYTIGA
- 3. How to take ZYTIGA
- 4. Possible side effects
- 5. How to store ZYTIGA
- 6. Contents of the pack and other information

1. What ZYTIGA is and what it is used for

ZYTIGA contains a medicine called abiraterone acetate. It is used to treat prostate cancer in adult men that has spread to other parts of the body. ZYTIGA stops your body from making testosterone; this can slow the growth of prostate cancer.

When you take this medicine your doctor will also prescribe another medicine called prednisone or prednisolone. This is to lower your chances of getting high blood pressure, having too much water in your body (fluid retention), or having reduced levels of a chemical known as potassium in your blood.

2. What you need to know before you take ZYTIGA

Do not take ZYTIGA

- if you are allergic to abiraterone acetate or any of the other ingredients of this medicine (listed in section 6).
- if you are a woman, especially if pregnant. ZYTIGA is for use in male patients only.
- if you have severe liver damage.

Do not take this medicine if any of the above apply to you. If you are not sure, talk to your doctor or pharmacist before taking this medicine.

Warnings and precautions

Talk to your doctor or pharmacist before taking this medicine:

- if you have liver problems
- if you have been told you have high blood pressure or heart failure or low blood potassium (low blood potassium may increase the risk of heart rhythm problems)
- if you have had other heart or blood vessel problems
- if you have an irregular or rapid heart rate
- if you have shortness of breath
- if you have gained weight rapidly
- if you have swelling in the feet, ankles, or legs

- if you have taken a medicine known as ketoconazole in the past for prostate cancer
- about the need to take this medicine with prednisone or prednisolone
- about possible effects on your bones
- if you have high blood sugar.

Tell your doctor if you have been told you have any heart or blood vessel conditions, including heart rhythm problems (arrhythmia), or are being treated with medicines for these conditions.

Tell your doctor if you have yellowing of the skin or eyes, darkening of the urine, or severe nausea or vomiting, as these could be signs or symptoms of liver problems. Rarely, failure of the liver to function (called acute liver failure) may occur, which can lead to death.

Decrease in red blood cells, reduced sex drive (libido), muscle weakness and/or muscle pain may occur.

If you are not sure if any of the above apply to you, talk to your doctor or pharmacist before taking this medicine

Blood monitoring

ZYTIGA may affect your liver, and you may not have any symptoms. When you are taking this medicine, your doctor will check your blood periodically to look for any effects on your liver.

Children and adolescents

This medicine is not for use in children and adolescents. If ZYTIGA is accidentally ingested by a child or adolescent, go to the hospital immediately and take the package leaflet with you to show to the emergency doctor.

Other medicines and ZYTIGA

Ask your doctor or pharmacist for advice before taking any medicine.

Tell your doctor or pharmacist if you are taking, have recently taken or might take any other medicines. This is important because ZYTIGA may increase the effects of a number of medicines including heart medicines, tranquilisers, herbal medicines (e.g., St John's wort) and others. Your doctor may want to change the dose of these medicines. Also, some medicines may increase or decrease the effects of ZYTIGA. This may lead to side effects or to ZYTIGA not working as well as it should.

Androgen deprivation treatment may increase the risk of heart rhythm problems. Tell your doctor if you are receiving medicine

- used to treat heart rhythm problems (e.g. quinidine, procainamide, amiodarone and sotalol);
- known to increase the risk of heart rhythm problems [e.g. methadone (used for pain relief and part of drug addiction detoxification), moxifloxacin (an antibiotic), antipsychotics (used for serious mental illnesses)].

Tell your doctor if you are taking any of the medicines listed above.

ZYTIGA with food

- This medicine must not be taken with food (see section 3, "Taking this medicine").
- Taking ZYTIGA with food may cause side effects.

Pregnancy and breast-feeding

ZYTIGA is not for use in women.

- This medicine may cause harm to the unborn child if it is taken by women who are pregnant.
- Women who are pregnant or who may be pregnant should wear gloves if they need to touch or handle ZYTIGA.

- If you are having sex with a woman who can become pregnant, use a condom and another effective birth control method.
- If you are having sex with a pregnant woman, use a condom to protect the unborn child.

Driving and using machines

This medicine is not likely to affect your being able to drive and use any tools or machines.

ZYTIGA contains lactose and sodium

- ZYTIGA contains lactose (a type of sugar). If you have been told by your doctor that you have an intolerance to some sugars, contact your doctor before taking this medicine.
- This medicine also contains approximately 27 mg of sodium in a four tablet daily dose. To be taken into consideration by patients on a controlled sodium diet.

3. How to take ZYTIGA

Always take this medicine exactly as your doctor has told you. Check with your doctor or pharmacist if you are not sure.

How much to take

The recommended dose is 1,000 mg (four tablets) once a day.

Taking this medicine

- Take this medicine by mouth.
- Do not take ZYTIGA with food.
- Take ZYTIGA at least two hours after eating and do not eat anything for at least one hour after taking ZYTIGA (see section 2, "ZYTIGA with food").
- Swallow the tablets whole with water.
- Do not break the tablets.
- ZYTIGA is taken with a medicine called prednisone or prednisolone. Take the prednisone or prednisolone exactly as your doctor has told you.
- You need to take prednisone or prednisolone every day while you are taking ZYTIGA.
- The amount of prednisone or prednisolone you take may need to change if you have a medical emergency. Your doctor will tell you if you need to change the amount of prednisone or prednisolone you take. Do not stop taking prednisone or prednisolone unless your doctor tells you to.

Your doctor may also prescribe other medicines while you are taking ZYTIGA and prednisone or prednisolone.

If you take more ZYTIGA than you should

If you take more than you should, talk to your doctor or go to a hospital immediately.

If you forget to take ZYTIGA

- If you forget to take ZYTIGA or prednisone or prednisolone, take your usual dose the following day.
- If you forget to take ZYTIGA or prednisone or prednisolone for more than one day, talk to your doctor without delay.

If you stop taking ZYTIGA

Do not stop taking ZYTIGA or prednisone or prednisolone unless your doctor tells you to.

If you have any further questions on the use of this medicine, ask your doctor or pharmacist.

4. Possible side effects

Like all medicines, this medicine can cause side effects, although not everybody gets them.

Stop taking ZYTIGA and see a doctor immediately if you notice any of the following:

- Muscle weakness, muscle twitches or a pounding heart beat (palpitations). These may be signs that the level of potassium in your blood is low.

Other side effects include:

Very common (may affect more than 1 in 10 people):

Fluid in your legs or feet, low blood potassium, high blood pressure, urinary tract infection, diarrhoea. **Common** (may affect up to 1 in 10 people):

High fat levels in your blood, liver function test increases, chest pain, heart beat disorders, heart failure, rapid heart rate, severe infections called sepsis, bone fractures, indigestion, blood in urine, rash.

Uncommon (may affect up to 1 in 100 people):

Adrenal gland problems (related to salt and water problems), muscle weakness and/or muscle pain.

Rare (may affect up to 1 in 1,000 people):

Lung irritation (also called allergic alveolitis).

Failure of the liver to function (also called acute liver failure).

Not known (frequency cannot be estimated from the available data):

Heart attack, changes in ECG - electrocardiogram (QT prolongation).

Bone loss may occur in men treated for prostate cancer. ZYTIGA in combination with prednisone or prednisolone may increase bone loss.

Reporting of side effects

If you get any side effects, talk to your doctor or pharmacist. This includes any possible side effects not listed in this leaflet. You can also report side effects directly via the national reporting system listed in Appendix V. By reporting side effects you can help provide more information on the safety of this medicine.

5. How to store ZYTIGA

- Keep this medicine out of the sight and reach of children.
- Do not use this medicine after the expiry date which is stated on the carton and the bottle label. The expiry date refers to the last day of that month.
- This medicinal product does not require any special storage conditions.
- Do not throw away any medicines via wastewater or household waste. Ask your pharmacist how to throw away medicines you no longer use. These measures will help to protect the environment.

6. Contents of the pack and other information

What ZYTIGA contains

- The active substance is abiraterone acetate. Each tablet contains 250 mg abiraterone acetate.
- The other ingredients are microcrystalline cellulose, croscarmellose sodium, lactose monohydrate, magnesium stearate, povidone (K29/K32), colloidal anhydrous silica, and sodium laurilsulfate (see section 2, "ZYTIGA contains lactose and sodium").

What ZYTIGA looks like and contents of the pack

- ZYTIGA tablets are white to off-white, oval shaped (15.9 mm long x 9.5 mm wide), with "AA250" written on one side.

- The tablets are provided in a plastic bottle with a child-resistant closure. Each bottle contains 120 tablets. Each carton contains one bottle.

Marketing Authorisation Holder

Janssen-Cilag International NV Turnhoutseweg 30 B-2340 Beerse Belgium

Manufacturer

Janssen-Cilag SpA Via C. Janssen Borgo San Michele I-04100 Latina, Italy

For any information about this medicine, please contact the local representative of the Marketing Authorisation Holder:

België/Belgique/Belgien

Janssen-Cilag NV Antwerpseweg 15-17 B-2340 Beerse

Tel/Tél: +32 14 64 94 11

България

"Джонсън & Джонсън България" ЕООД ж.к. Младост 4 Бизнес Парк София, сграда 4 София 1766

Тел.: +359 2 489 94 00

Česká republika

Janssen-Cilag s.r.o. Karla Engliše 3201/06 CZ-150 00 Praha 5 Tel. +420 227 012 227

Danmark

Janssen-Cilag A/S Bregnerødvej 133 DK-3460 Birkerød Tlf: +45 45 94 82 82

Deutschland

Janssen-Cilag GmbH Johnson & Johnson Platz 1 D-41470 Neuss Tel: +49 2137 955 955

Eesti

UAB "JOHNSON & JOHNSON" Eesti filiaal Lõõtsa 2 EE-11415 Tallinn

Tel: +372 617 7410

Lietuva

UAB "JOHNSON & JOHNSON" Geležinio Vilko g. 18A LT-08104 Vilnius Tel: +370 5 278 68 88

Luxembourg/Luxemburg

Janssen-Cilag NV Antwerpseweg 15-17 B-2340 Beerse Belgique/Belgien Tel/Tél: +32 14 64 94 11

Magyarország

Janssen-Cilag Kft. Nagyenyed u. 8-14 H-Budapest, 1123 Tel.: +36 1 884 2858

Malta

Am Mangion Ltd.
Mangion Building,
Triq Ġdida fi Triq Valletta
MT - Luqa LQA 6000
Tel: +356 2397 6000

Nederland

Janssen-Cilag BV Dr. Paul Janssenweg 150 NL-5026 RH Tilburg Tel: +31 13 583 73 73

Norge

Janssen-Cilag AS Drammensveien 288 NO-0283 Oslo Tlf: +47 24 12 65 00

Ελλάδα

Janssen-Cilag Φαρμακευτική A.E.B.E. Λεωφόρος Ειρήνης 56 GR-151 21 Πεύκη, Αθήνα Τηλ: +30 210 80 90 000

España

Janssen-Cilag, S.A.
Paseo de las Doce Estrellas, 5-7
Campo de las Naciones
E-28042 Madrid
Tel: +34 91 722 81 00

France

Janssen-Cilag 1, rue Camille Desmoulins, TSA 91003 F-92787 Issy Les Moulineaux, Cedex 9 Tél: 0 800 25 50 75 / +33 1 55 00 40 03

Hrvatska

Johnson & Johnson S.E. d.o.o. Oreškovićeva 6h 10010 Zagreb Tel: +385 1 6610 700

Ireland

Janssen-Cilag Ltd. 50-100 Holmers Farm Way High Wycombe Buckinghamshire HP12 4EG - UK Tel: +44 1494 567 444

Ísland

Janssen-Cilag c/o Vistor hf. Hörgatún 2 IS-210 Garðabær Sími: +354 535 7000

Italia

Janssen-Cilag SpA Via M.Buonarroti, 23 I-20093 Cologno Monzese MI Tel: +39 02 2510 1

Κύπρος

Διανέμεται από: Βαρνάβας Χατζηπαναγής Λτδ Λεωφόρος Γιάννου Κρανιδιώτη 226 CY-2234 Λευκωσία Τηλ: ++357 22 207 700

Österreich

Janssen-Cilag Pharma GmbH Vorgartenstraße 206B AT-1020 Wien Tel: +43 1 610 300

Polska

Janssen-Cilag Polska Sp. z o.o. ul. Iłżecka 24 PL-02-135 Warszawa Tel.+48 22 237 60 00

Portugal

Janssen-Cilag Farmacêutica, LDA. Estrada Consiglieri Pedroso, 69 A Queluz de Baixo PT-2734-503 Barcarena Tel: +351 21 43 68 835

România

Johnson & Johnson România SRL Strada Tipografilor Nr. 11-15, Clădirea S-Park, Corp B3-B4, Etaj 3 013714 București. RO Tel: +40 21 207 18 00

Slovenija

Johnson & Johnson d.o.o. Šmartinska 53 SI-1000 Ljubljana Tel: +386 1 401 18 30

Slovenská republika

Johnson & Johnson, s.r.o. CBC III, Karadžičova 12 SK--821 08 Bratislava Tel: +421 232 408 400

Suomi/Finland

Janssen-Cilag Oy Vaisalantie/Vaisalavägen 2 FI-02130 Espoo/Esbo Puh/Tel: +358 207 531 300

Sverige

Janssen-Cilag AB Box 4042 SE-16904 Solna Tel: +46 8 626 50 00

Latvija

UAB "JOHNSON & JOHNSON" filiāle Latvijā Mūkusalas iela 101 Rīga, LV-1004

Tel: +371 678 93561

United Kingdom

Janssen-Cilag Ltd. 50-100 Holmers Farm Way High Wycombe Buckinghamshire HP12 4EG - UK

Tel: +44 1494 567 444

This leaflet was last revised in

Other sources of information

Detailed information on this medicine is available on the European Medicines Agency web site: http://www.ema.europa.eu.

Package leaflet: Information for the user

ZYTIGA 500 mg film-coated tablets

abiraterone acetate

Read all of this leaflet carefully before you start taking this medicine because it contains important information for you.

- Keep this leaflet. You may need to read it again.
- If you have any further questions, ask your doctor or pharmacist.
- This medicine has been prescribed for you only. Do not pass it on to others. It may harm them, even if their signs of illness are the same as yours.
- If you get any side effects talk to your doctor or pharmacist. This includes any possible side effects not listed in this leaflet. See section 4.

What is in this leaflet:

- 1. What ZYTIGA is and what it is used for
- 2. What you need to know before you take ZYTIGA
- 3. How to take ZYTIGA
- 4. Possible side effects
- 5. How to store ZYTIGA
- 6. Contents of the pack and other information

1. What ZYTIGA is and what it is used for

ZYTIGA contains a medicine called abiraterone acetate. It is used to treat prostate cancer in adult men that has spread to other parts of the body. ZYTIGA stops your body from making testosterone; this can slow the growth of prostate cancer.

When you take this medicine your doctor will also prescribe another medicine called prednisone or prednisolone. This is to lower your chances of getting high blood pressure, having too much water in your body (fluid retention), or having reduced levels of a chemical known as potassium in your blood.

2. What you need to know before you take ZYTIGA

Do not take ZYTIGA

- if you are allergic to abiraterone acetate or any of the other ingredients of this medicine (listed in section 6).
- if you are a woman, especially if pregnant. ZYTIGA is for use in male patients only.
- if you have severe liver damage.

Do not take this medicine if any of the above apply to you. If you are not sure, talk to your doctor or pharmacist before taking this medicine.

Warnings and precautions

Talk to your doctor or pharmacist before taking this medicine:

- if you have liver problems
- if you have been told you have high blood pressure or heart failure or low blood potassium (low blood potassium may increase the risk of heart rhythm problems)
- if you have had other heart or blood vessel problems
- if you have an irregular or rapid heart rate
- if you have shortness of breath
- if you have gained weight rapidly
- if you have swelling in the feet, ankles, or legs

- if you have taken a medicine known as ketoconazole in the past for prostate cancer
- about the need to take this medicine with prednisone or prednisolone
- about possible effects on your bones
- if you have high blood sugar.

Tell your doctor if you have been told you have any heart or blood vessel conditions, including heart rhythm problems (arrhythmia), or are being treated with medicines for these conditions.

Tell your doctor if you have yellowing of the skin or eyes, darkening of the urine, or severe nausea or vomiting, as these could be signs or symptoms of liver problems. Rarely, failure of the liver to function (called acute liver failure) may occur, which can lead to death.

Decrease in red blood cells, reduced sex drive (libido), muscle weakness and/or muscle pain may occur.

If you are not sure if any of the above apply to you, talk to your doctor or pharmacist before taking this medicine

Blood monitoring

ZYTIGA may affect your liver, and you may not have any symptoms. When you are taking this medicine, your doctor will check your blood periodically to look for any effects on your liver.

Children and adolescents

This medicine is not for use in children and adolescents. If ZYTIGA is accidentally ingested by a child or adolescent, go to the hospital immediately and take the package leaflet with you to show to the emergency doctor.

Other medicines and ZYTIGA

Ask your doctor or pharmacist for advice before taking any medicine.

Tell your doctor or pharmacist if you are taking, have recently taken or might take any other medicines. This is important because ZYTIGA may increase the effects of a number of medicines including heart medicines, tranquilisers, herbal medicines (e.g., St John's wort) and others. Your doctor may want to change the dose of these medicines. Also, some medicines may increase or decrease the effects of ZYTIGA. This may lead to side effects or to ZYTIGA not working as well as it should.

Androgen deprivation treatment may increase the risk of heart rhythm problems. Tell your doctor if you are receiving medicine

- used to treat heart rhythm problems (e.g. quinidine, procainamide, amiodarone and sotalol);
- known to increase the risk of heart rhythm problems [e.g. methadone (used for pain relief and part of drug addiction detoxification), moxifloxacin (an antibiotic), antipsychotics (used for serious mental illnesses)].

Tell your doctor if you are taking any of the medicines listed above.

ZYTIGA with food

- This medicine must not be taken with food (see section 3, "Taking this medicine").
- Taking ZYTIGA with food may cause side effects.

Pregnancy and breast-feeding

ZYTIGA is not for use in women.

- This medicine may cause harm to the unborn child if it is taken by women who are pregnant.
- If you are having sex with a woman who can become pregnant, use a condom and another effective birth control method.

- If you are having sex with a pregnant woman, use a condom to protect the unborn child.

Driving and using machines

This medicine is not likely to affect your being able to drive and use any tools or machines.

ZYTIGA contains lactose and sodium

- ZYTIGA contains lactose (a type of sugar). If you have been told by your doctor that you have an intolerance to some sugars, contact your doctor before taking this medicine.
- This medicine also contains approximately 27 mg of sodium in a two tablet daily dose. To be taken into consideration by patients on a controlled sodium diet.

3. How to take ZYTIGA

Always take this medicine exactly as your doctor has told you. Check with your doctor or pharmacist if you are not sure.

How much to take

The recommended dose is 1,000 mg (two tablets) once a day.

Taking this medicine

- Take this medicine by mouth.
- Do not take ZYTIGA with food.
- Take ZYTIGA at least two hours after eating and do not eat anything for at least one hour after taking ZYTIGA (see section 2, "ZYTIGA with food").
- Swallow the tablets whole with water.
- Do not break the tablets.
- ZYTIGA is taken with a medicine called prednisone or prednisolone. Take the prednisone or prednisolone exactly as your doctor has told you.
- You need to take prednisone or prednisolone every day while you are taking ZYTIGA.
- The amount of prednisone or prednisolone you take may need to change if you have a medical emergency. Your doctor will tell you if you need to change the amount of prednisone or prednisolone you take. Do not stop taking prednisone or prednisolone unless your doctor tells you to.

Your doctor may also prescribe other medicines while you are taking ZYTIGA and prednisone or prednisolone.

If you take more ZYTIGA than you should

If you take more than you should, talk to your doctor or go to a hospital immediately.

If you forget to take ZYTIGA

- If you forget to take ZYTIGA or prednisone or prednisolone, take your usual dose the following day.
- If you forget to take ZYTIGA or prednisone or prednisolone for more than one day, talk to your doctor without delay.

If you stop taking ZYTIGA

Do not stop taking ZYTIGA or prednisone or prednisolone unless your doctor tells you to.

If you have any further questions on the use of this medicine, ask your doctor or pharmacist.

4. Possible side effects

Like all medicines, this medicine can cause side effects, although not everybody gets them.

Stop taking ZYTIGA and see a doctor immediately if you notice any of the following:

- Muscle weakness, muscle twitches or a pounding heart beat (palpitations). These may be signs that the level of potassium in your blood is low.

Other side effects include:

Very common (may affect more than 1 in 10 people):

Fluid in your legs or feet, low blood potassium, high blood pressure, urinary tract infection, diarrhoea. **Common** (may affect up to 1 in 10 people):

High fat levels in your blood, liver function test increases, chest pain, heart beat disorders, heart failure, rapid heart rate, severe infections called sepsis, bone fractures, indigestion, blood in urine, rash.

Uncommon (may affect up to 1 in 100 people):

Adrenal gland problems (related to salt and water problems), muscle weakness and/or muscle pain.

Rare (may affect up to 1 in 1,000 people):

Lung irritation (also called allergic alveolitis).

Failure of the liver to function (also called acute liver failure).

Not known (frequency cannot be estimated from the available data):

Heart attack, changes in ECG - electrocardiogram (QT prolongation).

Bone loss may occur in men treated for prostate cancer. ZYTIGA in combination with prednisone or prednisolone may increase bone loss.

Reporting of side effects

If you get any side effects, talk to your doctor or pharmacist. This includes any possible side effects not listed in this leaflet. You can also report side effects directly via the national reporting system listed in Appendix V. By reporting side effects you can help provide more information on the safety of this medicine.

5. How to store ZYTIGA

- Keep this medicine out of the sight and reach of children.
- Do not use this medicine after the expiry date which is stated on the carton, cardboard wallet, and the blister. The expiry date refers to the last day of that month.
- This medicinal product does not require any special storage conditions.
- Do not throw away any medicines via wastewater or household waste. Ask your pharmacist how to throw away medicines you no longer use. These measures will help to protect the environment

6. Contents of the pack and other information

What ZYTIGA contains

- The active substance is abiraterone acetate. Each film-coated tablet contains 500 mg abiraterone acetate.
- The other ingredients are microcrystalline cellulose (silicified); croscarmellose sodium; hypromellose 2910 (15 mPa.S); lactose monohydrate; magnesium stearate; colloidal anhydrous silica; and sodium laurilsulfate (see section 2, "ZYTIGA contains lactose and sodium") The film-coating contains iron oxide black (E172); iron oxide red (E172); macrogol 3350; polyvinyl alcohol; talc; and titanium dioxide.

What ZYTIGA looks like and contents of the pack

- ZYTIGA tablets are purple, oval-shaped, film-coated (20 mm long by 10 mm wide) with "AA" written on one side and "500" on the other side.

Each 28 day carton contains 56 film-coated tablets in 4 cardboard wallets of 14 film-coated tablets each.

Each 30 day carton contains 60 film-coated tablets in 5 cardboard wallets of 12 film-coated tablets each.

Marketing Authorisation Holder

Janssen-Cilag International NV Turnhoutseweg 30 B-2340 Beerse Belgium

Manufacturer

Janssen-Cilag SpA Via C. Janssen Borgo San Michele I-04100 Latina, Italy

For any information about this medicine, please contact the local representative of the Marketing Authorisation Holder:

België/Belgique/Belgien

Janssen-Cilag NV Antwerpseweg 15-17 B-2340 Beerse

Tel/Tél: +32 14 64 94 11

България

"Джонсън & Джонсън България" ЕООД ж.к. Младост 4 Бизнес Парк София, сграда 4 София 1766

Тел.: +359 2 489 94 00

Česká republika

Janssen-Cilag s.r.o. Karla Engliše 3201/06 CZ-150 00 Praha 5 Tel. +420 227 012 227

Danmark

Janssen-Cilag A/S Bregnerødvej 133 DK-3460 Birkerød Tlf: +45 45 94 82 82

Deutschland

Janssen-Cilag GmbH Johnson & Johnson Platz 1 D-41470 Neuss

Tel: +49 2137 955 955

Lietuva

UAB "JOHNSON & JOHNSON" Geležinio Vilko g. 18A LT-08104 Vilnius Tel: +370 5 278 68 88

Luxembourg/Luxemburg

Janssen-Cilag NV Antwerpseweg 15-17 B-2340 Beerse Belgique/Belgien Tel/Tél: +32 14 64 94 11

Magyarország

Janssen-Cilag Kft. Nagyenyed u. 8-14 H-Budapest, 1123 Tel.: +36 1 884 2858

Malta

Am Mangion Ltd. Mangion Building, Triq Gdida fi Triq Valletta MT - Luqa LQA 6000 Tel: +356 2397 6000

Nederland

Janssen-Cilag BV Dr. Paul Janssenweg 150 NL-5026 RH Tilburg Tel: +31 13 583 73 73

Eesti

UAB "JOHNSON & JOHNSON" Eesti filiaal Lõõtsa 2

EE-11415 Tallinn Tel: +372 617 7410

Ελλάδα

Janssen-Cilag Φαρμακευτική Α.Ε.Β.Ε. Λεωφόρος Ειρήνης 56 GR-151 21 Πεύκη, Αθήνα Τηλ: +30 210 80 90 000

España

Janssen-Cilag, S.A.
Paseo de las Doce Estrellas, 5-7
Campo de las Naciones
E-28042 Madrid
Tel: +34 91 722 81 00

France

Janssen-Cilag 1, rue Camille Desmoulins, TSA 91003 F-92787 Issy Les Moulineaux, Cedex 9 Tél: 0 800 25 50 75 / +33 1 55 00 40 03

Hrvatska

Johnson & Johnson S.E. d.o.o. Oreškovićeva 6h 10010 Zagreb Tel: +385 1 6610 700

Ireland

Janssen-Cilag Ltd. 50-100 Holmers Farm Way High Wycombe Buckinghamshire HP12 4EG - UK Tel: +44 1494 567 444

Ísland

Janssen-Cilag c/o Vistor hf. Hörgatún 2 IS-210 Garðabær Sími: +354 535 7000

Italia

Janssen-Cilag SpA Via M.Buonarroti, 23 I-20093 Cologno Monzese MI

Tel: +39 02 2510 1

Norge

Janssen-Cilag AS Drammensveien 288 NO-0283 Oslo Tlf: +47 24 12 65 00

Österreich

Janssen-Cilag Pharma GmbH Vorgartenstraße 206B AT-1020 Wien Tel: +43 1 610 300

Polska

Janssen-Cilag Polska Sp. z o.o. ul. Iłżecka 24 PL-02-135 Warszawa Tel.+48 22 237 60 00

Portugal

Janssen-Cilag Farmacêutica, LDA. Estrada Consiglieri Pedroso, 69 A Queluz de Baixo PT-2734-503 Barcarena Tel: +351 21 43 68 835

România

Johnson & Johnson România SRL Strada Tipografilor Nr. 11-15, Clădirea S-Park, Corp B3-B4, Etaj 3 013714 București. RO Tel: +40 21 207 18 00

Slovenija

Johnson & Johnson d.o.o. Šmartinska 53 SI-1000 Ljubljana Tel: +386 1 401 18 30

Slovenská republika

Johnson & Johnson, s.r.o. CBC III, Karadžičova 12 SK--821 08 Bratislava Tel: +421 232 408 400

Suomi/Finland

Janssen-Cilag Oy Vaisalantie/Vaisalavägen 2 FI-02130 Espoo/Esbo Puh/Tel: +358 207 531 300 Κύπρος

Διανέμεται από:

Βαρνάβας Χατζηπαναγής Λτδ Λεωφόρος Γιάννου Κρανιδιώτη 226

CY-2234 Λευκωσία Τηλ: ++357 22 207 700

Latvija

UAB "JOHNSON & JOHNSON" filiāle Latvijā

Mūkusalas iela 101 Rīga, LV-1004

Tel: +371 678 93561

Sverige

Janssen-Cilag AB

Box 4042

SE-16904 Solna

Tel: +46 8 626 50 00

United Kingdom

Janssen-Cilag Ltd.

50-100 Holmers Farm Way

High Wycombe

Buckinghamshire HP12 4EG - UK

Tel: +44 1494 567 444

This leaflet was last revised in

Other sources of information

Detailed information on this medicine is available on the European Medicines Agency web site: http://www.ema.europa.eu.